Crystal Structure and Alumina Leaching Property of Na₂O Doped C₁₂A₇

Wang Bo^{1,2}, Zong Shufeng¹, Sun Huilan^{1,2}, Zhang Jianxin¹, Zhang Yubing¹, Liu Dongdong¹, Liu Jiajia¹ ¹School of Materials Science and Engineering, Hebei University of Science and Technology; Shijiazhuang, 050018, China ²Hebei Key Laboratory of Material Near-net Forming Technology, Hebei University of Science and Technology, Shijiazhuang 050018,

China

Keywords: Na₂O; C₁₂A₇; lattice parameters; leaching rate

Abstract

Material of Na₂O doped 12CaO•7Al₂O₃ (C₁₂A₇-Na₂O) was prepared by the sol-gel method. And the precursor was sintered at 1623K for 3h. The phase composition and crystal structure of C₁₂A₇-Na₂O was investigated by XRD analysis. The results indicated that Na₂O would occupy the position of CaO or vacancy of C₁₂A₇ lattice and promote the formation of C₁₂A₇ when calcium/aluminum ratio (CaO/Al₂O₃, molar ratio) was 1.4. Na₂O would promote the formation of C₃A when calcium/aluminum ratio was 1.7. The lattice parameters also proved the solid solution between C₁₂A₇ and Na₂O. Alumina leaching experiments were carried out in sodium carbonate solution and the relationship between leaching ratio and doping content, calcium/aluminum ratio were established.

Introduction

High alumina fly ash is found recently in northern China and it is characterized by the content of alumina in fly ash up to about $40\%^{[1-5]}$. However, there are some problems such as large quantities of lime are consumed and leaching rate of alumina is low when alumina is extracted by lime sintering process. If these problems are solved, it not only reduces the pollution to the environment, but also eases the shortage of bauxite resources in China.

Yu Hai-yan^[6]et al. find Na₂O can enter into $C_{12}A_7$ (12CaO•7Al₂O₃) crystal lattice to form solid solution and reduce the C/A(C/A is shorted of CaO/Al₂O₃, molar ratio) of clinkers when Na₂O is added to clinkers in the study of effect of low lime ratio on phase formation of calcium aluminate clinkers. C.Ostrowski ^[7]synthesizes $C_{12}A_7$ by adding less than 10% of Na₂O to CA(CaO•Al₂O₃) and also summaries a similar conclusion, which shows important research significance for reducing consumption of lime.

In addition, Wang Bo^[8] also point out that adding Na₂O to MgOcontaining calcium aluminta slags would improve the leaching rate of alumina. Sun Huilan^[9] is consistent with this opinion and puts forward that the leaching rate of alumina in $C_{12}A_7$ is related to the lattice distortion and the binding energy. But she doesn't show the influence of the relationship between them. So, in order to confirm the effect of Na₂O doped $C_{12}A_7$ on crystal structure of and alumina leaching rate, $C_{12}A_7$ is synthesized by the sol-gel method^[10, 11] in the article, without considering the effect of impurities such as MgO. In the pure ternary Na₂O-CaO-Al₂O₃ system, the phases are determined by XRD analysis and the article explores the effect of Na₂O on parameter of cubic cell and parameter of cubic cell on alumina leaching rate.

1 Experiment

1.1 Materials

 $Ca(NO_3)_2 \cdot 4H_2O$, $Al(NO_3)_3 \cdot 9H_2O$, $NaNO_3$, Na_2CO_3 , urea, polyethylene glycol, absolute ethyl alcohol, and concentrated nitric acid (nitrate content is 63~68%), all of the above reagents are analytically pure.

1.2 Equipments

Electronic balance, SFM-II planetary four head mixer, crusher, SFM-I planetary ball miller, KSL-1700X box-type high temperature sintering furnace, SX-1300°C series energy-saving box-type electric furnace, blower type constant temperature drying box, FY-24-A type powder tablet press machine, KQ3200 numerical control ultrasonic cleaning machine, constant temperature water bath, mixer, condenser pipe, D/MAX-2500 X-ray diffractometer (Rigaku Japanese company).

1.3 Synthesis and analysis

Ca(NO₃)₂•4H₂O, Al(NO₃)₃•9H₂O and NaNO₃ were weighed at a certain proportion by the electronic balance, dissolved in 150 ml of distilled water and stirred for 3h; then add a certain amount of urea and a small amount of polyethylene glycol surfactant to mixture, continue to stir for 3h at room temperature and obtain metal salt sol; metal salt sol was placed in 90°C blower type constant temperature drying box, holding for 24 h, forming metal salt gel; metal salt precursor was got by heating the metal salt gel to 350°C and insulating for 2h in the SX-1300°C series energy-saving box-type electric furnace; tablet using FY-24-A type powder tablet press machine and insulate at 1350°C for 3h in KSL-1700 box-type high temperature sintering furnace. At last, the clinkers were taken out at 400°C.

The clinkers were crushed and ground at the speed of 250r/min for 1h. Then they were identified by X-ray diffraction. And the conditions were: 40 kv pressure pipe, 150 mA pipe flow, Cu K α_1 (λ =0.154056nm), 10 to 60° scanning range and 2 °/ min scanning speed.

In the end, the alumina leaching experiments were carried out and the leaching conditions were as follows: leaching temperature 80°C, leaching time 2h, liquid-solid ratio 20, Na₂CO₃ solution (Na₂O content of 80 g/L), stirring speed 300r/min. The experiment was conducted in the constant temperature water bath. Firstly, 100 ml of Na₂CO₃ solution was accurately measured and preheated to 80°C in flask. Then 5.00g clinkers accurately weighed were poured into the flask, stirring and leaching. Finally, the leaching results were recorded and analyzed.

2 Results and discussions

2.1 Effect of Na2O on phase compositions of C12A7

2.1.1 Effect of Na2O on the phases when C/A=1.7

 $12\text{CaO} \cdot 7\text{Al}_2\text{O}_3$ is the formula for calcium aluminate, which belongs to cubic, space group for I43d and lattice constant is 1.1989nm. The C/A of theory is about 1.7 according to the formula of C₁₂A₇. So, XRD spectrum of clinkers doped Na₂O are analyzed when the C/A = 1.7 and the results are shown in figure 1.

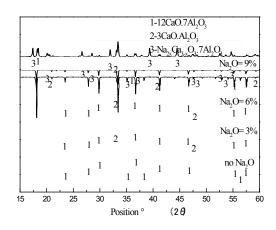


Figure 1. X-ray diffraction spectrum of clinkers with C/A=1.7 and different Na₂O content

Figure 1 shows that the phase is almost all nearly $C_{12}A_7$ (standard card 70-2144) without Na₂O; when the content of Na₂O is respectively 3% and 6%, phases, in addition to $C_{12}A_7$, also appear C₃A (3CaO•Al₂O₃); the diffraction peaks of phases change greatly when the content of Na₂O is 9%, for example the diffraction peaks of $C_{12}A_7$ increase obviously and C₃A decrease significantly. What's more, there is a new phase Na_{2x}Ca_{3-x}O₃•Al₂O₃ synthesized and a large number of Na₂O is the main reason of the existence of Na_{2x}Ca_{3-x}O₃•Al₂O₃.

By contrast, C₃A, standard card of which is 32-0148, belongs to orthorhombic and the cell data is $10.8737 \times 10.8512 \times 15.115$ and $90 \times 90 \times 90$, while Na_{2x}Ca_{3-x}O₃•Al₂O₃ also belongs to orthorhombic and the standard card of which is 26-0958, and cell data is $10.862 \times 10.845 \times 15.106$ and $90 \times 90 \times 90$. So Na₂O occupies the position of CaO or vacancy of C₁₂A₇ lattice and forms a kind of interstitial solid solution and they're both tricalcium aluminate. Dietmar Stephan ^[12]also has a similar view in the study of structure refinement of tricalcium aluminate doped.

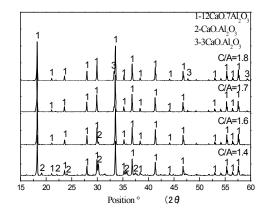


Figure 2. X-ray diffraction spectrum of clinkers with different C/A

In order to probe the effect mechanism of Na₂O, the results of phases in different C/A are shown in figure 2. When C/A=1.7, the phases are nearly all $C_{12}A_7$; when C/A=1.8, $C_{12}A_7$ and C_3A are obtained.

Comparing figure 1 with figure 2, the phase results of clinkers with 3% and 6% of Na₂O when C/A=1.7 are same to C/A=1.8. This indicates that Na₂O can enter into the crystal lattice and promote the formation of C₃A, which, to some extent, improve the calcium aluminum ratio when C/A = 1.7.

2.1.2 Effect of Na2O on the phases when C/A=1.4

 Na_2O can improve the calcium aluminum ratio, so when C/A=1.4, the clinkers doped Na_2O are analyzed by XRD and the results are shown in figure 3.

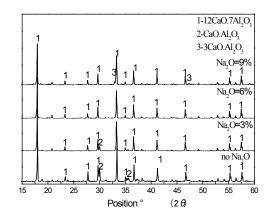


Figure 3. X-ray diffraction spectrum of clinkers with different Na₂O content when C/A=1.4

In the figure, when there is no Na₂O and the content of Na₂O is 3%, the phases are $C_{12}A_7$ and CA. The difference is that the diffraction peaks of CA in clinkers without Na₂O is higher than the ones doped 3% of Na₂O; when the content of Na₂O increases to 6%, the phase is almost $C_{12}A_7$; When the content of Na₂O is

9%, the phases are $C_{12}A_7$ and C_3A . There is no phase found containing Na₂O with 3~9% of Na₂O doped from the phase analysis results. However, there is a trend that C/A increases with the enhancement of Na₂O. From figure 2, $C_{12}A_7$ and CA are gained when C/A=1.4 and 1.6; When C/A=1.7, the phases are nearly all $C_{12}A_7$; when C/A=1.8, $C_{12}A_7$ and C_3A are obtained. Comparing figure 2 with figure 3, the phase results with the increase of C/A are consistent with the improvement of Na₂O doped, which further illustrates that Na₂O can improve the calcium aluminum ratio and it to a certain extent, can ease the problem of large dosage of lime in the production of alumina. It is of great significance to the practical production of alumina.

2.2 Effect of Na2O on lattice parameters of C12A7

The lattice constant and unit cell volume of $C_{12}A_7$ in different clinkers are calculated by celref software with C/A = 1.4 and C/A = 1.7, as shown in table 1 and table 2. The lattice constant and the cell volume of $C_{12}A_7$ without Na₂O are less than $C_{12}A_7$ standard card and the main reason is that the missing of CaO leads to volume shrinkage, spacing distance d value decreasing and lattice constant reducing; however, the lattice constant and the cell volume of $C_{12}A_7$ with Na₂O are more than $C_{12}A_7$ standard card which illustrates Na₂O can enter into cell gap of $C_{12}A_7$ and causes the increase of cell volume, spacing distance and lattice constant.

Table 1. Lattice parameters of $C_{12}A_7$ in clinkers doped different Na₂O with C/A=1.4

	No	Na ₂ O	Na ₂ O	Na ₂ O	$C_{12}A_{7}$			
	Na ₂ O	=3%	=6%	=9%	standard			
					card			
Lattice constant a/Å	11.9684	11.9914	11.9932	11.9935	11.9890			
cell volume V/Å ³	1714.39	1714.29	1725.06	1725.19	1723.25			

Table 2. Lattice parameters of $C_{12}A_7$ in clinkers doped different Na₂O with C/A=1.7

Na ₂ O with C/A-1.7								
	No	Na ₂ O	Na ₂ O	Na ₂ O	$C_{12}A_7$			
	Na ₂ O	=3%	=6%	=9%	standar			
					d card			
Lattice constant a/Å	11.9744	12.0066	12.0021	11.9647	11.9890			
cell volume V/Å ³	1716.96	1730.85	1728.91	1712.80	1723.25			

2.3 Effect of Na2O on alumina leaching rate of C12A7

Alumina leaching experiment is carried out for Na_2O doped clinkers. The leaching condition is shown in section 1.3 and the leaching results are shown in figure 4 and 5.

When C/A = 1.4, the leaching rate of clinkers without Na₂O is 95.90%; adding 3% of Na₂O, $C_{12}A_7$ is more easily synthesized and the leaching rate is 99.03%, which is improved by 3.13%. Along with the increase of the content of Na₂O, the leaching rate is slightly reduced. When the content of Na₂O reaches 9%, the leaching rate is lower than the ones without Na₂O. This shows

that when the content of Na₂O is over a certain range, promote the synthesis of $C_{12}A_7$ and alumina leaching rate can be improved greatly; when the content of Na₂O is more than 9%, promote the synthesis of C₃A and alumina leaching rate is lower than the clinkers without Na₂O.

When C/A = 1.7, the leaching rate continues to reduce with the increase of Na₂O and the main reason is the synthesis of C₃A that isn't beneficial to the digestion of alumina.

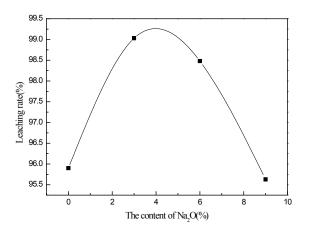


Figure 4. The alumina leaching rate of clinkers with different Na₂O when C/A=1.4

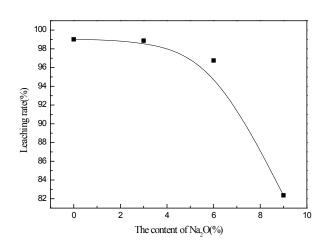


Figure 5. The alumina leaching rate of clinkers with different Na₂O when C/A=1.7

3 Conclusions

(1) Na₂O can enter into crystal lattice of $C_{12}A_7$ and form a replacement or interstitial solid solution, improving the calcium aluminum ratio.

(2) When C/A = 1.4, Na₂O can occupy the position of CaO or vacancy of $C_{12}A_7$ lattice and promote the formation of $C_{12}A_7$; When C/A = 1.7, Na₂O can promote the formation of C_3A .

(3)The lattice constant can be improved by proper Na_2O .

(4) When C/A = 1.4, a certain content of Na₂O will, to some extent, improve alumina leaching rate; when C/A = 1.7, Na₂O can decrease alumina leaching rate.

Acknowledgements

The authors greatly acknowledge the financial support of the National Nature Science Foundation of China (No: 51104053), and the National Nature Science Foundation of Hebei Province (No: E2012208047). The authors express their profound gratitude to the editors and reviewers of TMS.

References

- A. Shemi, et al. "Alternative Techniques for Extracting Alumina from Coal Fly Ash," Minerals Engineering, 34(2012): 30-37.
- [2] Qin Jin-guo. "Technology Sevelopment on Fully Resource Utilization of High Alumina Fly Ash," Light Metals, (9)(2012): 3-7,14.(in Chinese)
- [3] Qi Li-qiang, Yuan Yong-tao. "Characteristics and the Behavior in Electrostatic Precipitators of High-alumina Coal Fly Ash from the Jungar Power Plant, Inner Mongolia, China," Journal of Hazardous Materials, 192(1)(2011): 222-225.
- [4] Eva Selic, Jan-Dirk Herbell. "Utilization of Fly Ash from Coal-fired Power Plants in China," Journal of Zhejiang University(Science A), 9(5)(2008): 681-687.
- [5] Sun Jian-Qiu, et al., "Sol-gel Preparation of Porous $C_{12}A_7$ -Cl Crystals," The Chinese Journal of Nonferrous Metals, 14(z1)(2004): 91-97.
- [6] Yu Hai-yan, et al., "Effect of Na₂O on Formation of Calcium Aluminates in CaO-Al₂O₃-SiO₂ System". Transactions of Nonferrous Metals Society of China, 22(12)(2012): 3108-3112.
- [7] C.Ostrowski, J.Żelazny. "Solid Solutions of Calcium Aluminates C₃A, C₁₂A₇ and CA with Sodium Oxide," Journal of Thermal Analysis and Calorimetry, 75(3)(2004): 867-885.
- [8] Wang Bo, et al., "Effect of Na₂O on Alumina Leaching Property and Phase Transformation of MgO-containing Calcium Aluminate Slags" Transactions of Nonferrous Metals Society of China, 21(12)(2011): 2752-2757.
- [9] Sun Hui-lan, et al., "Effect of Na₂O on Alumina Leaching and Self-disintegrating Property of Calcium Aluminate Slag," Light Metals,(2010):29-32.
- [10] Ren Sun-xia, Dan Yang. "Application of Sol-gel Methods to Preparation of Nano-structured Particles," China Powder Science and Technology, (1)(2006): 48-50.
- [11] Sun Jian-qiu, et al., "Sol-gel Preparation of Porous C₁₂A₇-Cl Crystals," Acta Physico-Chimica Sinica, (03)(2010): 795-798.

[12] Dietmar Stephan, Sebastian Wistuba. "Crystal Structure Refinement and Hydration Behaviour of Doped Tricalcium Aluminate," Cement and Concrete Research, 36(11)(2006): 2011-2020.