Al Abraq For Basic Education Cycle 1 Umm Al Quwain

2016 - 2017

Bridge to SuccessGrade 3

Unit 2 Review (Good Neighbours)

Name:

Class:



Teacher: Amna Alshamsi

Lesson 1


<u>Part 1:</u> Read the sentence and look at the picture. Write (yes) if the sentence correct and write (no) if the sentence is not correct



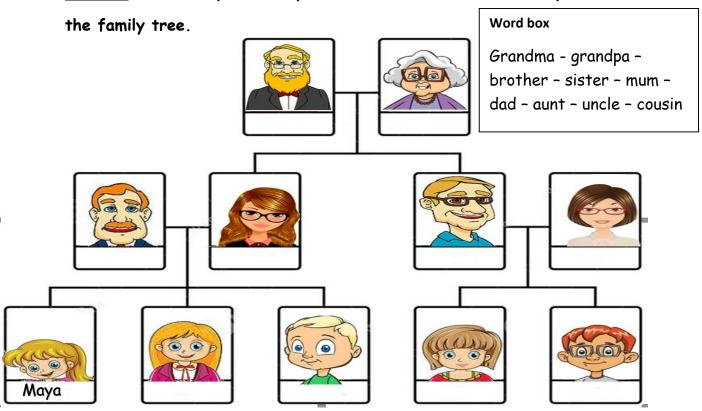
- 1. A police officer is stopping the traffic
- 2. There are two fire engines.
- 3. A girl is swinging.
- 4. There are two cars on the street.
- 5. A man is reading a book.
- 6. A girl is riding her bike.
- 7. This is your neighbourhood.

<u>Part 2:</u> Match the word with the correct picture.

Young people - police officer - nurse - street cleaner - old people.



Part 3: Look at Maya's Family tree. Use the word box to complete



Part 4: Draw your family tree.

<u>Part 5:</u> write sentences about your family.

1.	
2.	
3.	
4	

Lesson 2

Part 1: Match the continent with its name.



Europe	Asia	Africa	North America
South Americ	а	Antarctica	Australia

Part 2: Answer the following questions.

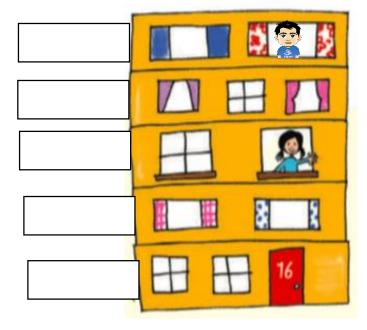
- 1. What is your name?
- 2. How old are you?
- 3. Where do you live?
- 4. Who do you live with?
- 5. Name your city, country and continent

<u>Part 3:</u> write a letter to your friend telling her about your neighbourhood. Use the information in part 2.

Dear	_,		
		 	
· · · · ·			
Your friend,			

Part 4: Write the number beside each floor. Then answer the following questions

Second floor - fourth floor - first floor - third floor - ground



- 1. Where does Lina live?
- 2. Where does Rashid live?

Lesson 3

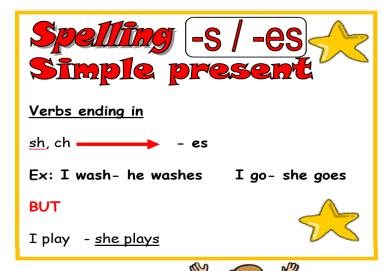
Part 1: What is your job?

Painter	Teacher	Clothes designer
I am a	I am a	

Firefighter	STOP SCHOOL BUS Bus driver	Writer		

Street cleaner	Taxi driver	Baker		

Part 2: Mr. Ahmed is a worker. What does he do every day?
Write the missing words.



1. Mr Ahmed _____ up at 7 o'clock. (get)



2. He _____ his teeth. (brushes)



3. He _____ a shower. (take)



4. He _____ his breakfast. (eat)



5. He _____ work on his computer. (work)



6. He _____ with his family on the table. (sit)

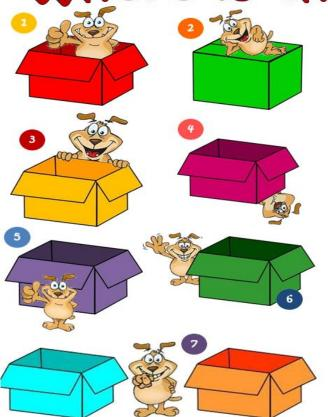


7. He _____ TV. (watch)

Lesson 4

<u>Part 1:</u> Match the preposition of place to the correct picture. Then write sentences.

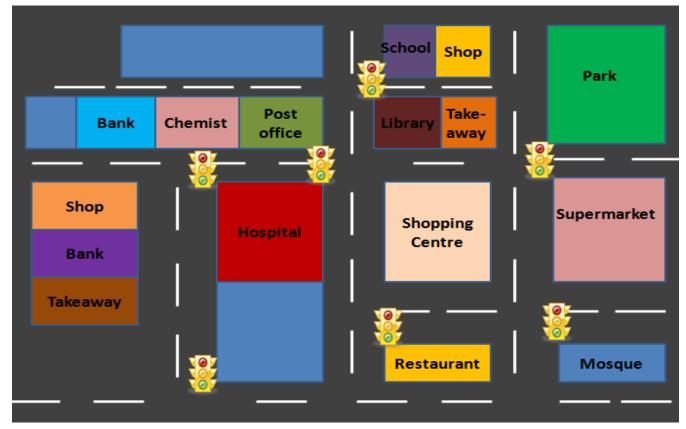
Where is the dog?



- behind
- between
- o in
- next to
- on
- **Ounder**
- oin front of
- 1. The dog is _____ of the box.
- 2. _____
- 3. _____
- 4.
- 5. _____
- 6. _____
- 7. _____



<u>Part 2:</u> Read the instructions. Look at the map. Fill in the gap with correct preposition.



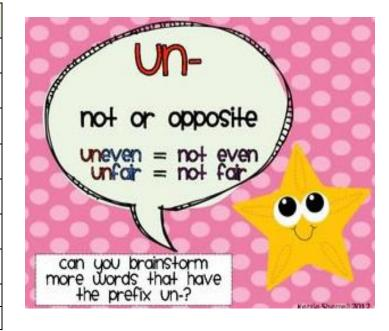
Opposite	Between	Next to

- 1. The shop is _____ the school.
- 2. The takeaway is _____ the library.
- 3. The mosque is _____ the restaurant.
- 4. The hospital is _____ the shopping centre.
- 5. The bank is _____ the shop and the takeaway.
- 6. The restaurant is _____ the shopping centre.

Lesson 5

Part 1: Form the word using the prefix (un)

	J 1
Word	Un -
Lucky	
Tie	
Lock	
Healthy	
Tidy	
Friendly	
Нарру	
Do	
Safe	



<u>Part 2:</u> Fill in the table about you and about a friend around the word.

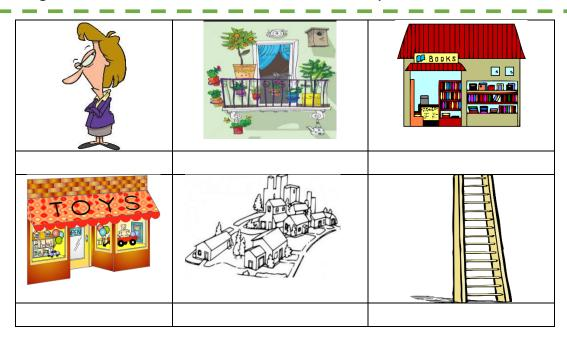
You	Your friend		
Name:	Name:		
Age:	Age:		
Country:	Country:		
Favorite food:	Favorite food:		
Favorite color:	Favorite color:		
Likes:	Likes:		

<u>Part</u>	2:	Write	sentences	about	your	new	friend	using	the	information
from	the	table.								

Vocabulary

Part 1: Match the word with correct picture

Bridge - ladder - Toyshop - Balcony -unfriendly - neighbourhood



Part 2: Write the correct spelling for each picture.

