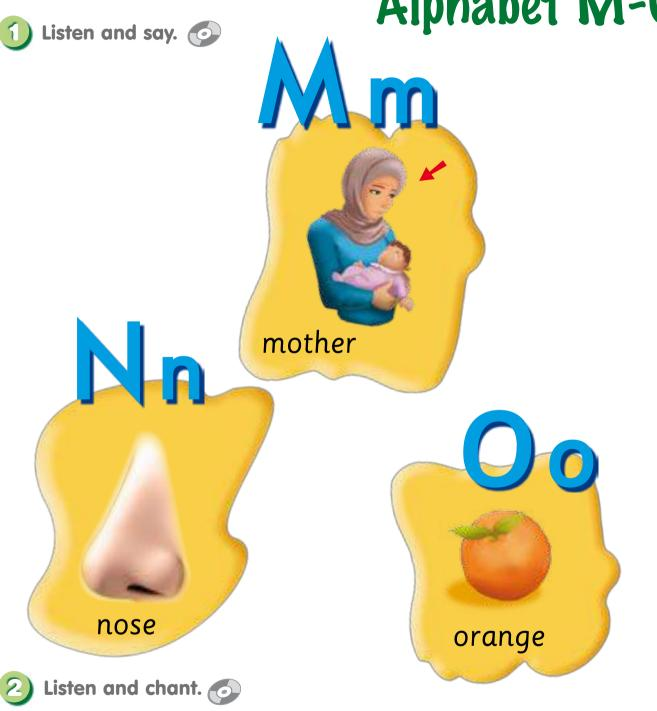
3 Family and friends Alphabet M-0



Aa Bb Cc Dd Ee Ff Gg Hh li Ji Kk Ll Mm Nn Oo







father



brother



sister





Listen and say.



My family

This is my mother. This is my father.

How are you? Fine, thank you.

This is my sister. This is my brother.

How are you? Fine, thank you.

How are you? Fine, and you?









C

Smart kids









Look and listen.

me

grandfather

teacher















1.





b



3.





b



a



b



a



b

35





Our world









fish

rabbit



Look and listen.



MY PET.





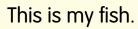
I'm Ali. This is my rabbit.



I'm Tom. This is my bird.



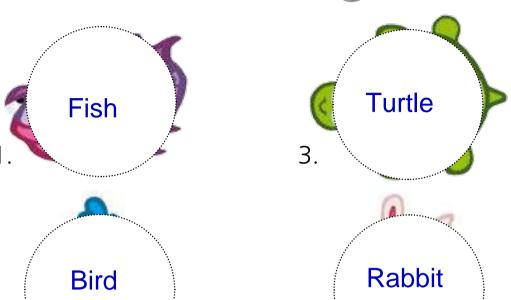
I'm Fatima. This is my fish.







2.



4.



Let's play


Is that your rabbit? < Yes, it is. No, it isn't.

isn't = is not

Look and listen.





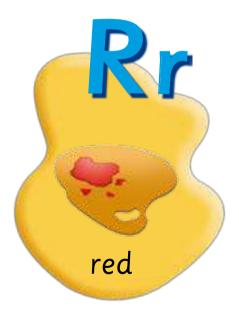


Alphabet P-R










2 Listen and chant.


Aa Bb Cc Dd Ee Ff Gg Hh Ii Jj Kk Ll Mm Nn Oo Pp Qq Rr













That's my grandfather. That's my grandmother.







1 Listen and circle.



6.

Yes

No

42

3.

Yes

No















This is my mother.

This is my father.



3

Alphabet revision M-R

1) Listen and chant.

Aa Bb Cc Dd Ee Ff Gg Hh Ii Jj Kk Ll Mm Nn Oo Pp Qq Rr

2 Listen and circle.

Nn Mm Qq Rr Pp Mm
Oo Pp Qq

3 Look and circle the words in the grid.








M	Q	U		L	Т
0	R	А	N	G	Е
Т	Ε	K	0	С	F
Н	D	А	S	D	G
Е	В	Р	Е	N	
R	J	L	Н	K	0



Smart-Time 3

My family

1 Look and listen.



Hi! My name is Omar. This is my family.



Hello! My name is Tom. This is my family.

2 Draw and write about your family. Student's answer

Hello! My name is


This is my

4 Youand me

Alphabet S-U









2) Listen and chant.

Aa Bb Cc Dd Ee Ff Gg Hh Ii Jj Kk Ll Mm Nn Oo Pp Qq Rr Ss Tt Uu

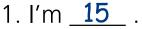
















2. I'm <u>12</u>. 3. I'm <u>14</u>.



4. ľm <u>11</u>













Yes No









1.





TOY SHOP











He's = He is She's = She is It's = It is



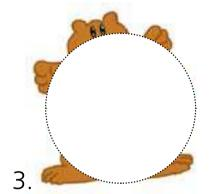








He's happy.



It's fat.



It's big.



It's small.

3 Draw and say.







Let's play



girl



short



Yes, he is. Is he tall?

No, he isn't.

Yes, she is. Is she short? No, she isn't. isn't = is not



Look and listen.



Is she hungry? No, she isn't. She's thirsty.



Look and listen. Then play. Use the cut-outs on page 123.

Boy or girl?

Is he short?

Boy.

Yes, he is.

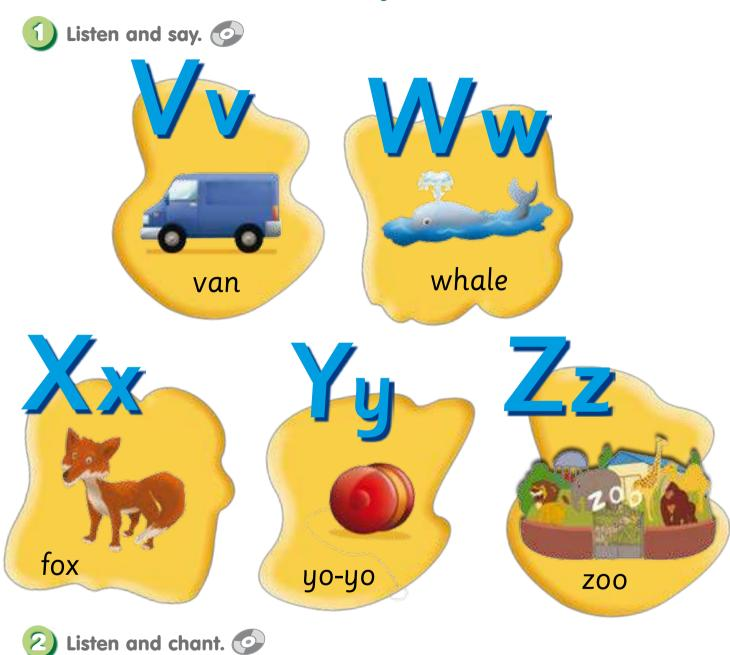
Is he thin?

Yes, he is.

Is he Jim?

Yes, he is.

Alphabet V-Z



Aa Bb Cc Dd Ee Ff Gg Hh Ii Jj Kk Ll Mm Nn Oo Pp Qq Rr


Ss Tt Uu Vv Ww Xx Yy Zz





Happy Friends













1 Listen and circle.



Yes

No 5.




Yes

No



Yes

No



Yes

No

2.

1.




Yes

No

7.

8.

6.



Yes

No

3.



Yes

No



Yes

No



Make a stick and clay figure.

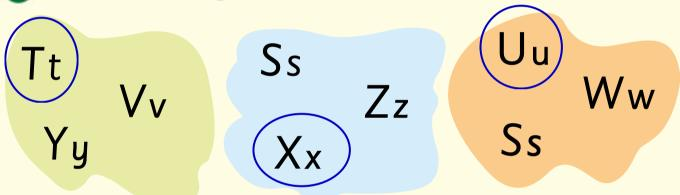


Alphabet revision S-Z

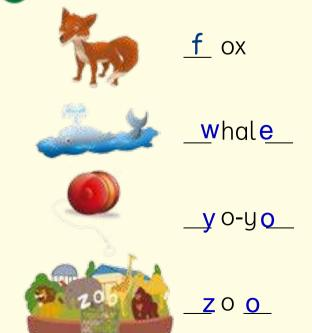
1 Listen and chant.

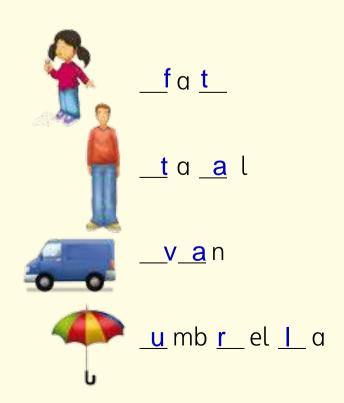
Aa Bb Cc Dd Ee Ff Gg Hh Ii Jj Kk Ll Mm Nn Oo Pp Qq Rr Ss Tt Uu Vv Ww Xx Yy Zz

2 Listen and circle.



3 Complete.





SMaff-Time 4

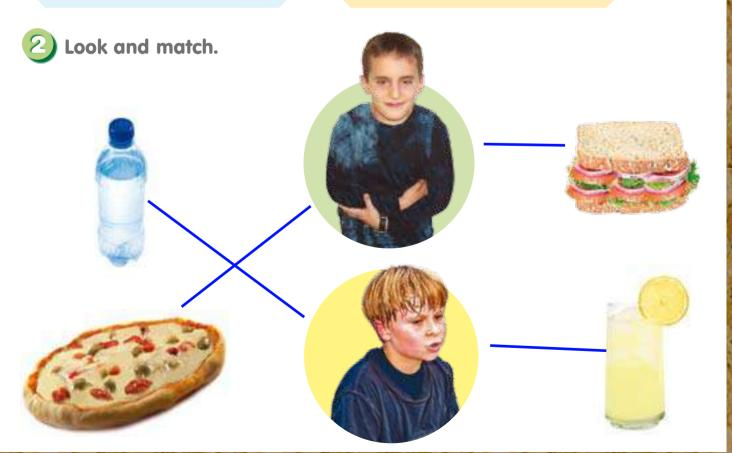
Hungry or thirsty?







I'm hungry. Look! Noodles with chicken.



Pleture Vietlonary

