





الإمارات العربية المتحدة وزارة التربية والتعليم

English EOT 3 Listening Examination

www.a₁₀Grade 3 10 minutes 1.com Sample

المهارة Skill	المقدّر 1 Marker 1		الدرجة النهائية Final Mark	
	الدرجة Mark	التوقيع Sign	بالأرقام In Figures	بالحروف In Words
استماع Listening				
المراجع Moderator				
الاسم Name			التوقيع Signature	

Part 1 Listening Exam Tip(s)!

- 1. Read the instructions.
- 2. Read the questions.
- 3. Look at the pictures.
- 4. Listen carefully for the important words.
- 5. Tick (✓) one answer.

Part 2 Listening Exam Tip(s)!

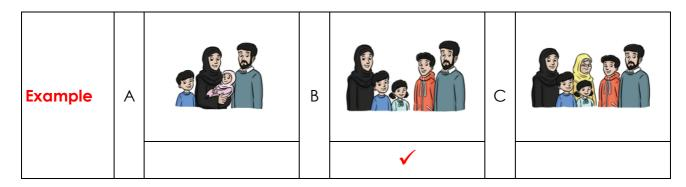
- 1. Read the instructions.
- 2. Read the questions.
- 3. Look at the answers / choices.
- 4. Listen carefully for the important words.

Part 1

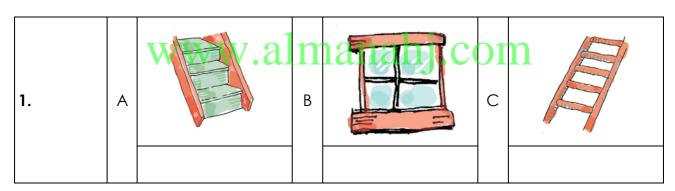
Listen and tick (\checkmark) the correct answers.

There is one example.


Which photo is Ahmad talking about?



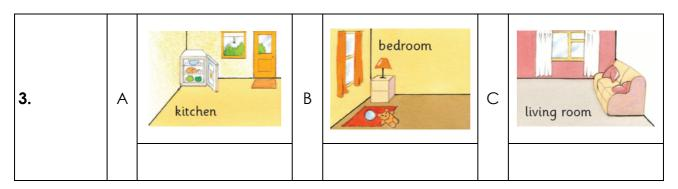
What does Khawla's tree house have?




What does Sam ask to do?



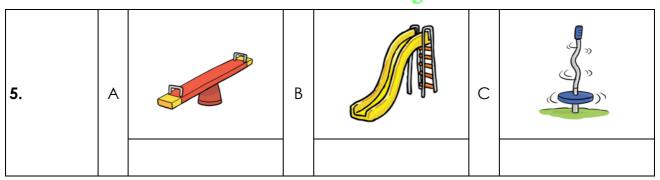
Where will they put the cupboard?



What kind of house does the girl live in?



What would the boy like in his playground? 11.1.COM



/ 5

Part 2

Listen and circle the correct answers.

There is one example.

Example: What will the robot do?



A. tidy up



- 6. Where does the boy live?
 - A. stilt house
 - B. cave house
- 7. What did Abdullah do first?
 - A. climbed the ladder
 - B. went on the slide
- 8. What is the girl's home made of? Imanahj.com
 - A. mud
 - B. concrete
- 9. What room is the boy in?
 - A. bathroom
 - B. bedroom
- 10. How many windows does the tree house have?
 - A. two
 - B. three

/ 5