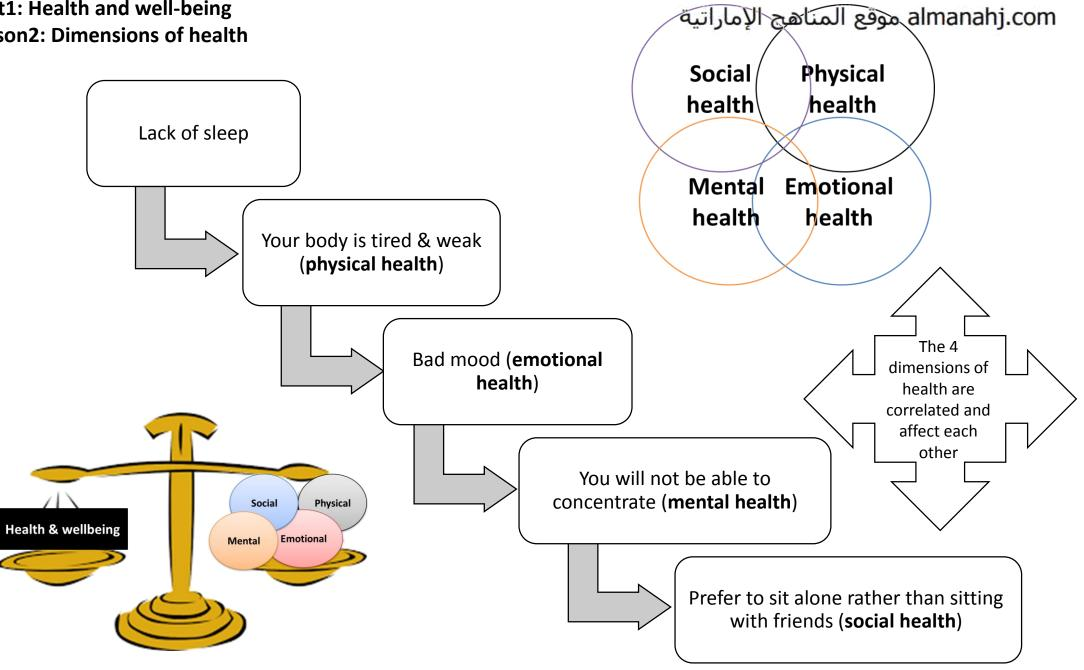
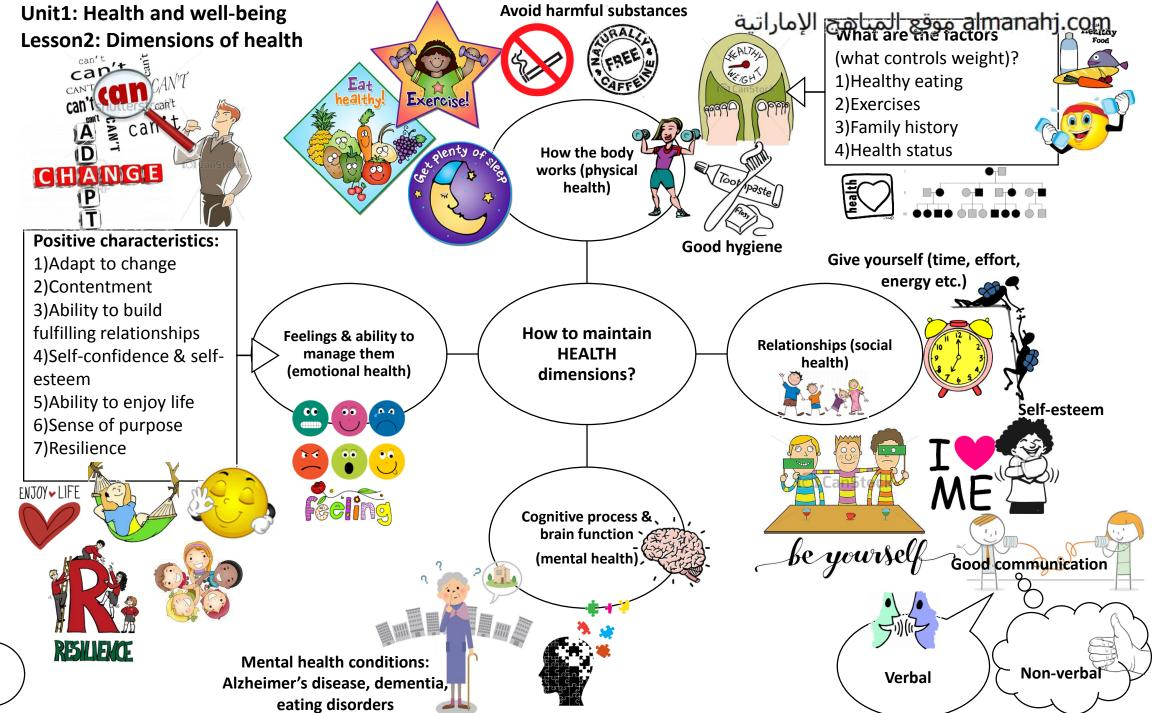


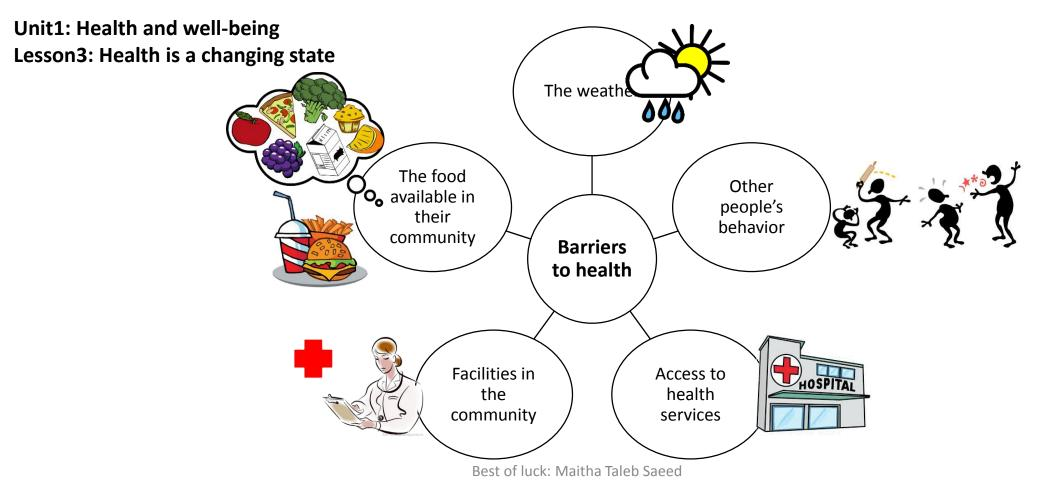
Best of luck: Maitha Taleb Saeed

#### Unit1: Health and well-being Lesson2: Dimensions of health





		Thoughts vs. emotions	موقع المناهج الإمارانية	
( and	5	Thoughts	Emotions	
	Definition	Cognitive 'thinking' process (what you tell yourself)	Emotional process (what you feel)/ facial expressions	
(··)	Related to:	Mental health	Emotional health	
	Examples	Right/ wrong/ okay/ silly	Angry/ tired/ sad/ happy/ embarrassed/ excited	₽; ;; ;; ;;



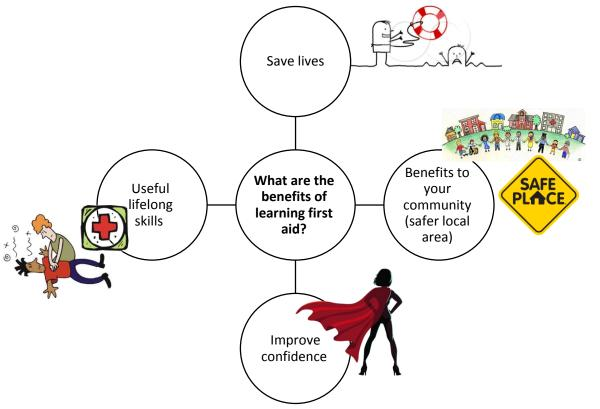
#### Unit1: Health and well-being Lesson4: Healthcare professionals

almanahj.com موقع المناهج الإماراتية

	Healthcare professional	Role description (what they do?)	
	Nutritionist/ dietitian	Identify <u>nutrition deficiencies (provide: meal</u> plans/ health promotion & education)	
	Doctor	Assess, diagnose & treat a patient who is sick	
+	Health promoter	Educate people about their <u>health</u> before they develop health problem	Health change
	Nurse	Provide healthcare to individuals/ families & communities	development develo
	Paramedic	The <u>first</u> on the scene of an <u>emergency</u> & provide care to the patient	
	Pharmacist	Works closely with <u>medications</u> and understands their dosage usage & interactions in the body	
	Physical therapist	Works closely with the patient who has <u>injury</u> or <u>disability</u> to <u>encourage movement</u>	
	Psychologist	Assess, diagnose & treat <u>psychological illnesses</u>	

#### Unit2: Introduction to first aid Lesson1: The benefits of learning first aid

**First aid:** <u>emergency help</u> given to the victim until they get fully treated in hospital. **Emergency:** dangerous situation that needs immediate action.

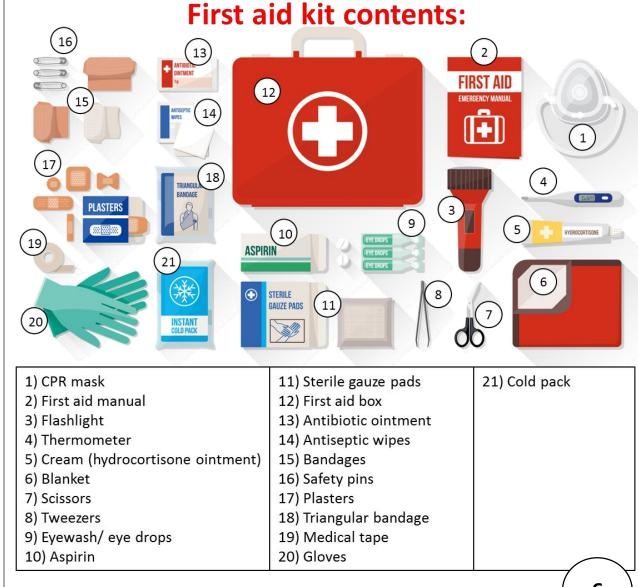


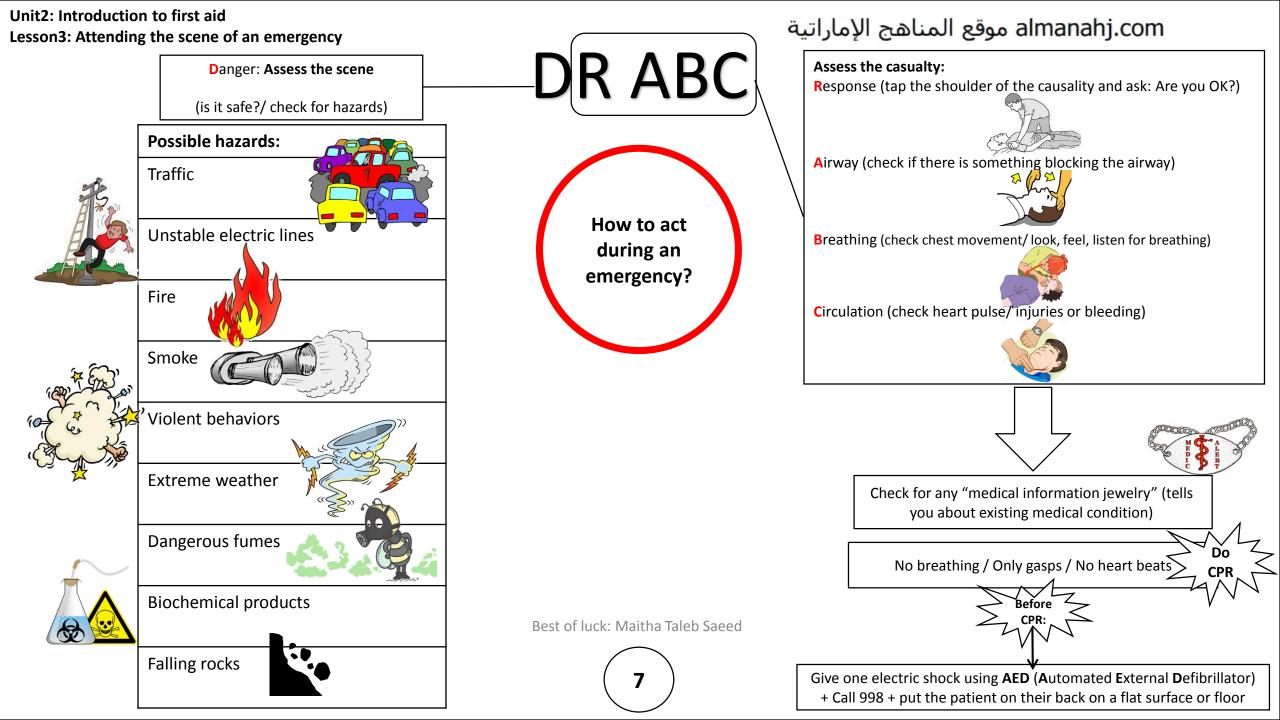
#### Notes:

First aiders must be certified & remember to ask for permission before providing help.
If you want to be certified you can do that in Dubai Center for Ambulance Services (DCAS).

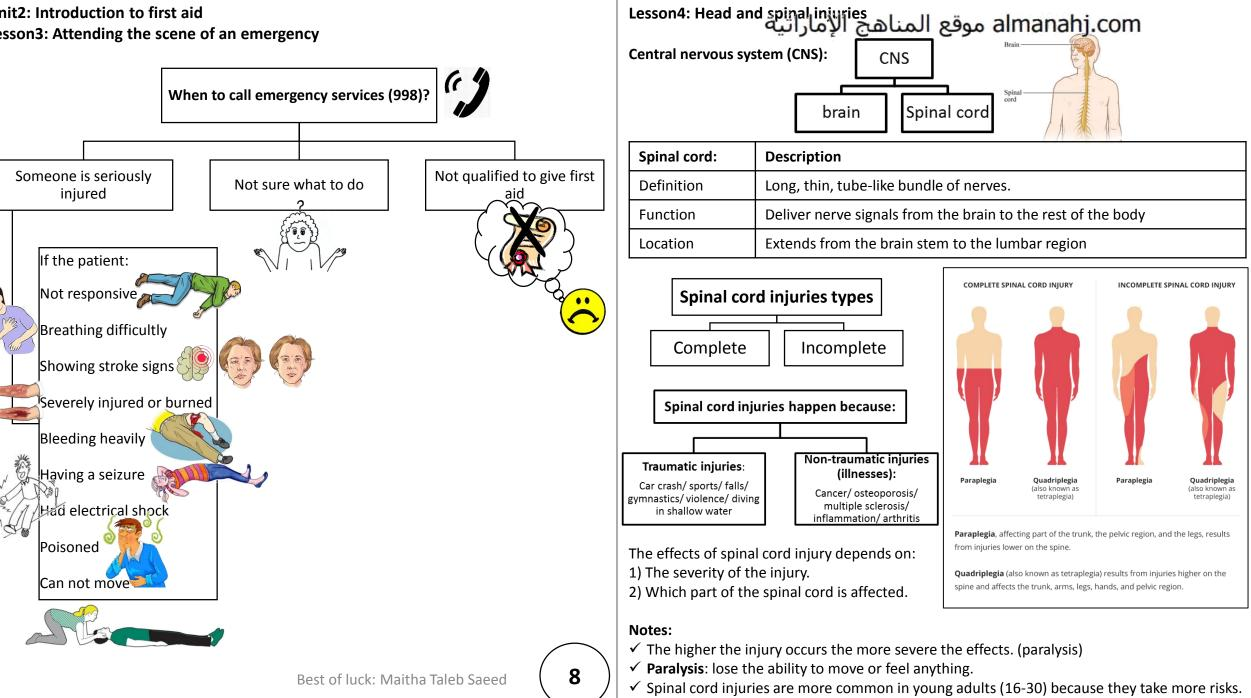


almanahj.com موقع المناهج الإماراتية





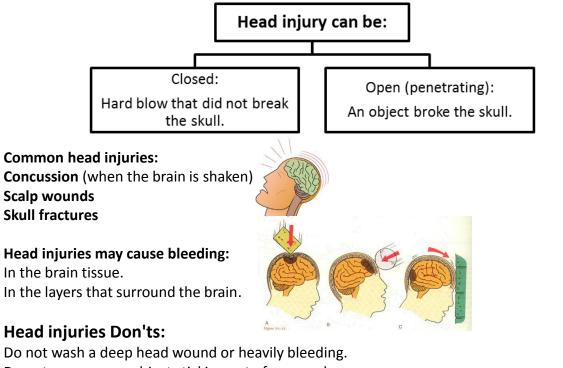
#### Unit2: Introduction to first aid Lesson3: Attending the scene of an emergency



Spinal vs head injuries					
	Spinal injuries	Head injuries			
Signs & symptoms	<ul> <li>Sharp pain in the neck/ back/ head.</li> <li>Numbness/ tingling/ loss of sensation (paralysis).</li> <li>Breathing difficulty.</li> <li>Loss of bladder and bowl control.</li> <li>Weird position or twisted neck or back.</li> <li>Weird position or twisted neck or back.</li> </ul>	<ul> <li>Unconsciousness/ unresponsiveness</li> <li>Concussion</li> <li>Seizures</li> <li>Vomiting</li> <li>Amnesia (memory loss)</li> <li>Blood or clear fluid coming from ears &amp; nose</li> <li>Sudden swelling or bruising around both eyes or behind the ears</li> <li>Pupils with unequal sizes</li> <li>Walking/ speaking or staying awake difficulties</li> </ul>			
First aid (what to do to help the casualty?)	<ol> <li>Do not move the victim.</li> <li>Call an ambulance. (998)</li> <li>Keep the person still by holding the victim's head</li> <li>Stop any bleeding.</li> <li>Give CPR if required (if the casualty not breathing</li> <li>If the person is vomiting roll them to their side (r</li> <li>For head injuries apply ice pack on swelling areas</li> </ol>	ecovery position) B			

#### Unit2: Introduction to first aid Lesson4: Head and spinal injuries

Head injuries: any trauma to the scalp/ skull/ brain.



Do not remove any object sticking out of a wound. Do not move the person.

Do not shake the person.

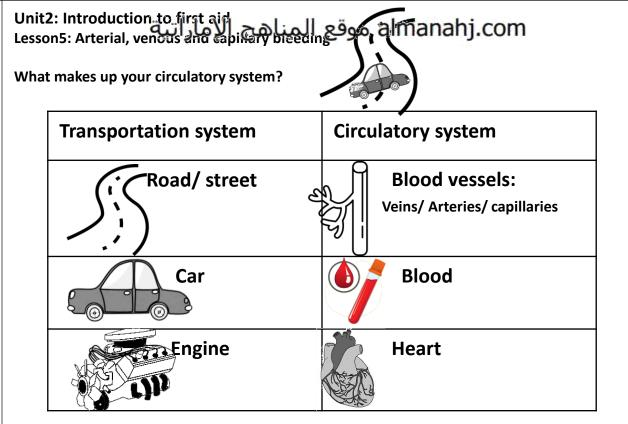
Do not remove a helmet if you suspect a head injury.

#### Prevention of head injuries:

use safety equipment:

Helmet Hard hat Seat belt

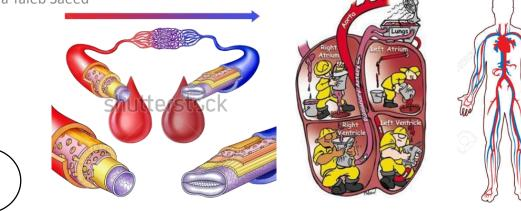




Blood flows through blood vessels, which from the closed system called the "circulatory system"

Best of luck: Maitha Taleb Saeed

10



	Vein		ج الإماراتية
Blood vessel name:	Ve <u>in</u>		
Function:	Bring blood into (towards/ return back/ inside) the heart		
	+		
Wall color:	Blue		A CONTRACTOR OF
Wall color: Blood color:	Blue Dark red		
Blood color:	Dark red		

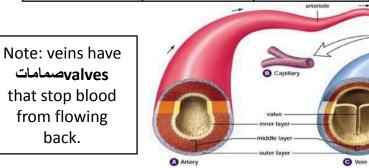
#### almanahj.com موقع المناهج الإمارات

Artery

# The opposite

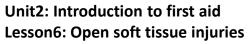
#### Unit2: Introduction to first aid Lesson5: Arterial, venous and capillary bleeding

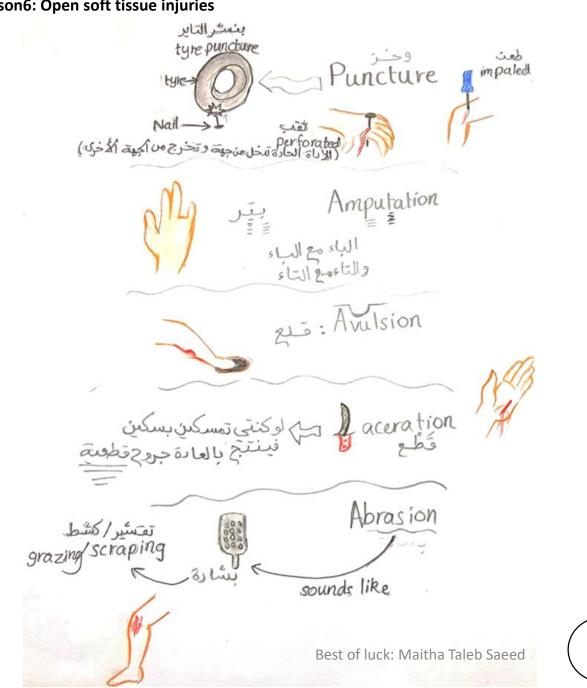
Blood vessel	Ve <u>in</u>	Artery	Capillary
Cross section	Thickness: thin outer wall and muscle layer Lumen: large	Thickness: thick outer wall and muscle layer Lumen: large	Thickness: a single layer of cells Lumen: very small
Blood color	Dark red	Bright red	Both
Bleeding type How blood acts?	<ul> <li>✓ Oozing</li> <li>✓ Steady, slow flow</li> </ul>	<ul> <li>Spurting</li> <li>Pulsating flow</li> </ul>	<ul> <li>✓ Slow flew</li> <li>✓ Clot by itself</li> </ul>
How serious is it?	Slightly serious injury & rarely result in death	Very serious, the cut will bleed very fast & the patient may die in minutes	The cut clot and stops by itself
What does it do? (function)	Return blood <u>in</u> to the heart	Take blood <u>out</u> of the heart	Exchange gases & provide cells and tissues with <u>nutrients</u>



Unit2: Introduction.to first air Lesson6: Open soft tissue injuries موقع المناهج الأماراتية almanahj.com

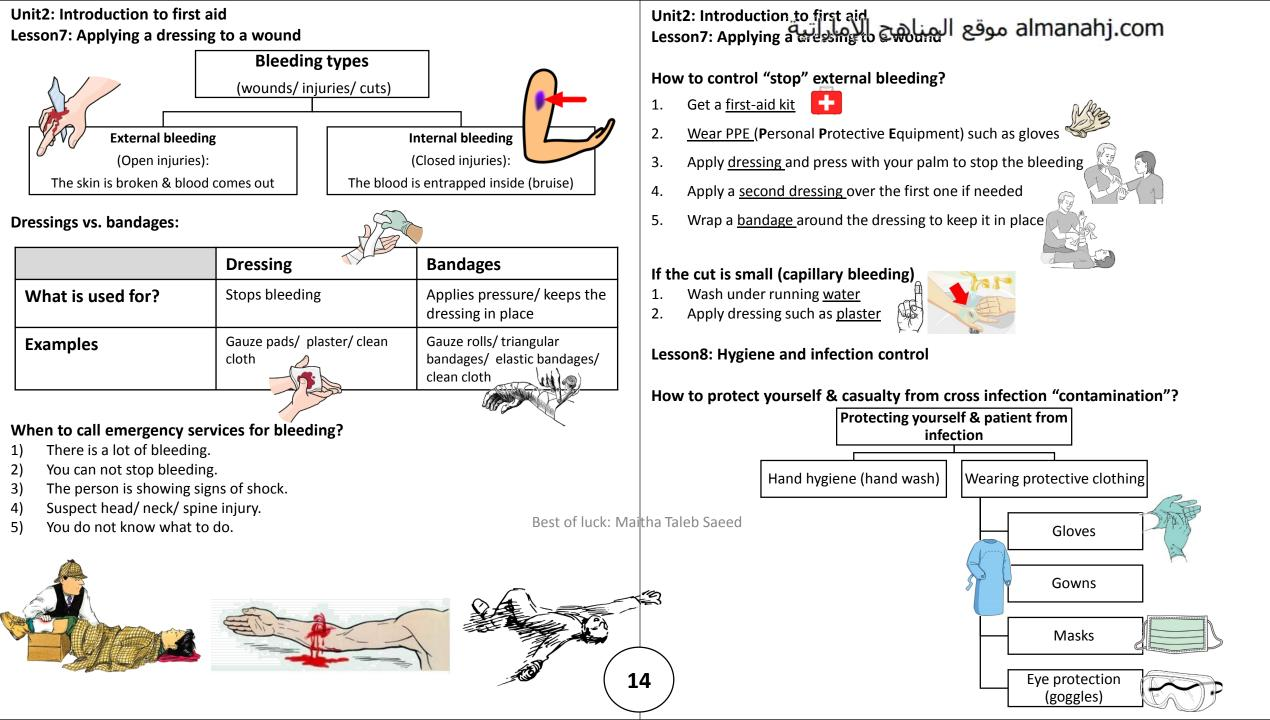
Category of soft tissue injury	Description/ definition	Types/ examples	Picture
Abrasion کشط	Scraping/ grazing the skin on a rough surface	Knees/ elbow/ hands	
Laceration تمزیق	Cut/ tear in the skin	If it is deep it may damage nerves & blood vessels	
Avulsion قلع	The tissue is torn away		J
Puncture وخز	Penetrating of flesh by sharp object such as: knife/ splinter	Perforated (if the object goes through the body & out the other side) Impaled (if the object stays in the body & sticking out)	AND
Amputation بتر	Complete removal of tissue from the body	Limbs such as legs/ arm/ fingers	9.





Soft tissue injury type	Amputation	Puncture injuries
First aid	equipment, such as:	ir PPE (personal protecting loves) ing using a dressing and
	For amputated part: A. Wash it B. Wrap it with a clean cloth C. Put it inside a plastic bag D. Put the plastic bag inside another one that is full of cold water & ice Step 1 Step 2 Step 3	If there is something sticking out of the wound: Do not pull it! But fix it by wrapping a bandage around it.

-0-



# How to wash and dry hands with liquid soap and water





right palm over left dorsum with interlaced fingers and vice versa



rotational rubbing of left thumb clasped in right palm and vice versa



palm to palm with

fingers interlaced

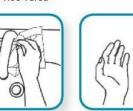
fingers of right hand in palm and vice versa



dry thoroughly with

single use towel





use towel to turn off faucet

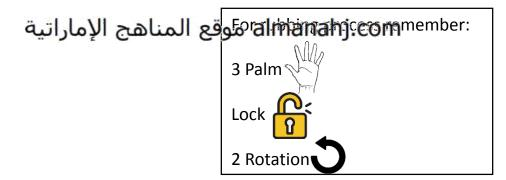
aucet ...and your hands are safe.

backs of fingers to opposing palms with

fingers interlocked

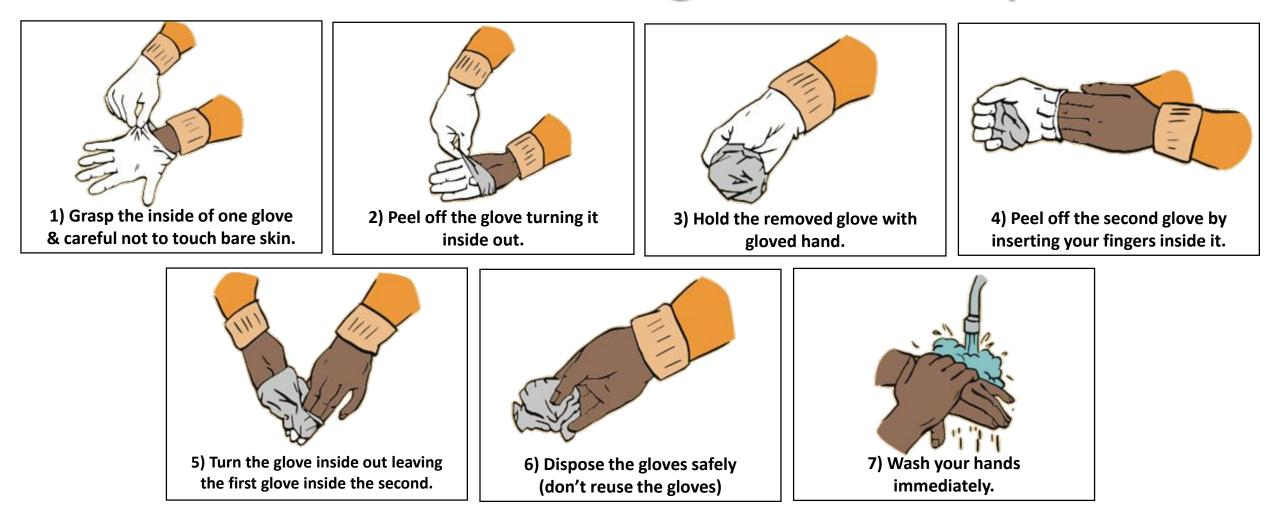
rinse hands with water

7to



Ηον	How to wash hands properly?		
1	Wet your hands		
2	Apply soap		
3	Rub hands <u>palm</u> to <u>palm</u>		
4	Rub one <u>hand over the other</u> with fingers <u>interlaced</u>		
5	Rub palm to palm with fingers interlaced		
6	Rub back of fingers with the opposite palm, fingers interlocked		
7	Rotational rubbing of <u>thumb</u> against opposite palm		
8	Rotational rubbing of <u>clasped fingers</u> against the opposite palm		
9	Rinse hands with water		
10	Dry hands with a towel		
11	Use the same towel to close the tap		

### almanahj.com موقع المناهج الإماراتية How to remove gloves safely?

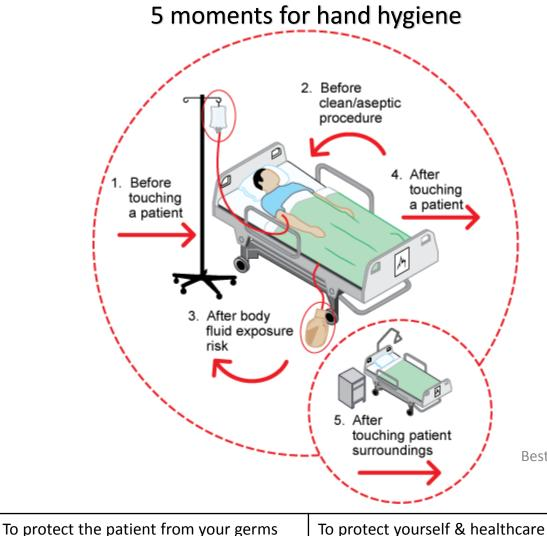


Unit2: Introduction to first aid Lesson8: Hygiene and infection control

(before)

1,2

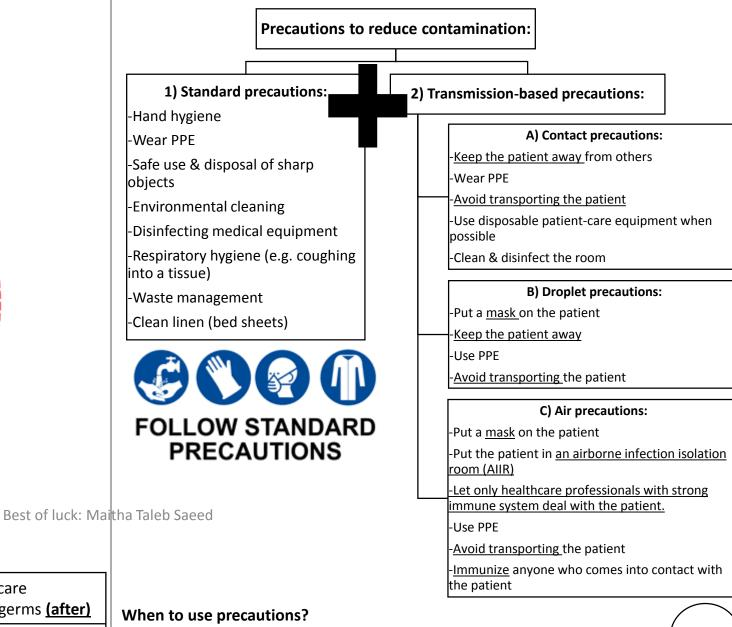
How to reduce the spread of disease in a clinical setting? Washing hands (hand hygiene)



3,4,5

environment from patient's germs (after)

#### Unit2: Introduction to first aid موقع المناهج الأماراتية Lesson8: Hygiene and infection control



When a disease is already present to reduce the risk of it spreading further.





Unit3: Emotional health Lesson1: Self-esteem and emotional health

Self-esteem: how you think & feel about yourself.

\_OW

Think or say negative things.

Focus on your negatives.

Criticize yourself harshly.

anxious/ ashamed/ angry.

MAKE A ENOUGH ME

MUST BE

NOBODY

LOVE

PERFECT

Ignore achievements.

I'M NOT

WORTH

Felling sad/ depressed/

Signs:

2.

3.

4.

CAN'T

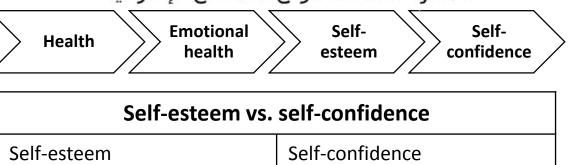
D0 11

Self-esteem is not about perfection it is about accepting yourself even with your faults.


Self-esteem

If you want to recognize or rate your self-esteem ask yourself: "Am I important and do I see value in myself?"

#### People with better emotional health have higher self-esteem and confidence. موقع المناهج الإماراتية



Feelings: love/ hate yourself







19

WHAT MATTERS IS HOW YOU SEE YOURSELF

ME

SELF ESTEEM

High

People with low self-esteem

Negative relationships.

Become upset easily.

Body image problems.

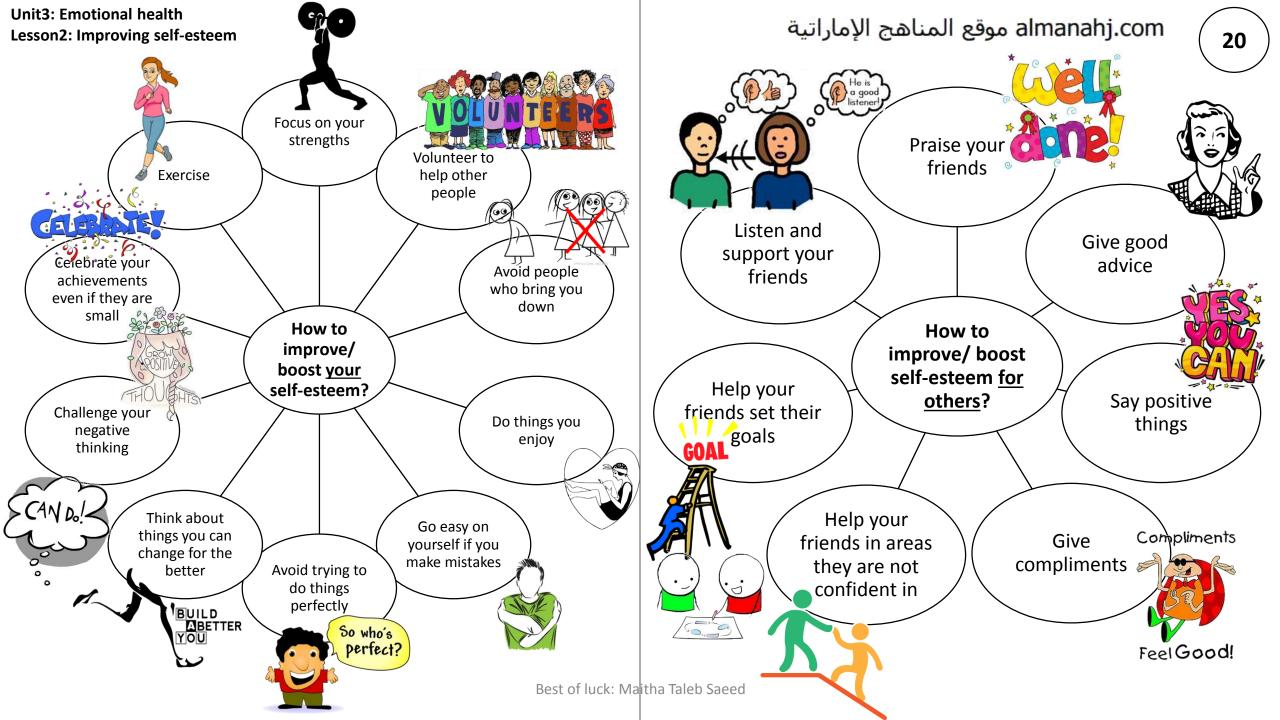
Withdraw from activities &

Weak against peer pressure.

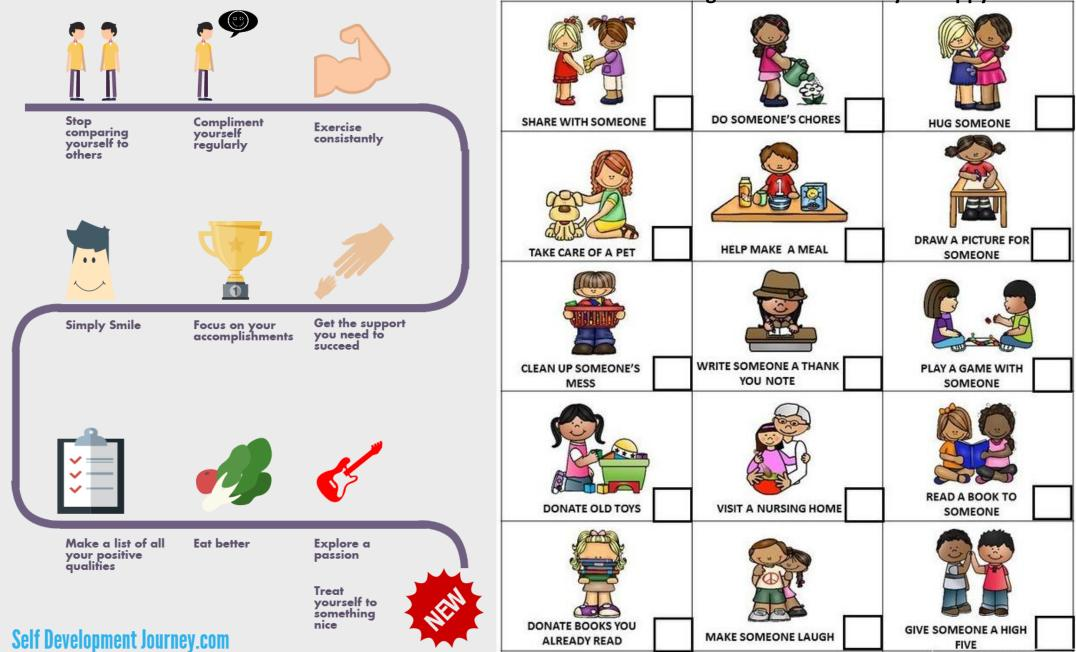
are more likely to have:

School problems.

gatherings.



#### How to develop self-esteem? (develop emotional heal المروقع اللامارة الإمارة المعادية المعاد




Mark the things that would make you happy:

21



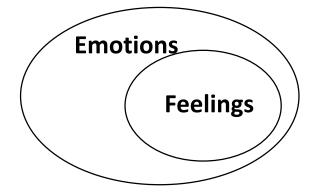
If someone treats you badly just موقع المنافع almanahj.com remember that there is something wrong with them, not you. Normal people don't go around destroying other human beings. positiveresult



#### Unit3: Emotional health Lesson3: Feelings and emotional health

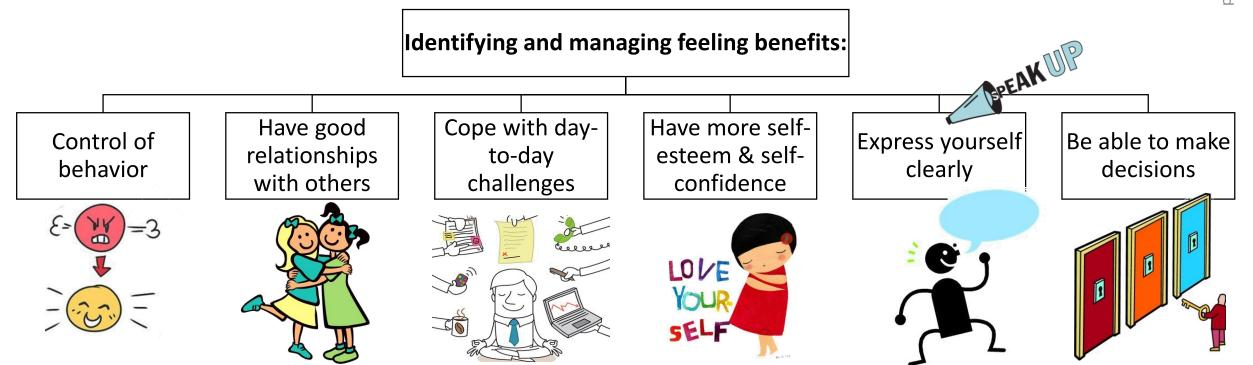
almanahj.com موقع المناهج الإماراتية


## Emotions **Feelings**



Term	Emotion	Feeling		
Definition	How you <u>feel</u> about yourself and you <u>ability to manage</u> them as you deals with <u>challenges</u> in life.	<ul> <li>✓ Body's way of giving meaning to emotions (facial expressions)</li> <li>✓ They help to understand emotions.</li> </ul>		

What are the benefits of identifying and managing feelings?





### Anger

A feeling of annoyance



A feeling of happiness

01



# Anticipation

A feeling of excitement



## Sadness

A feeling of sorrow or to be unhappy



### Disgust

A feeling of disapproval



# Surprise

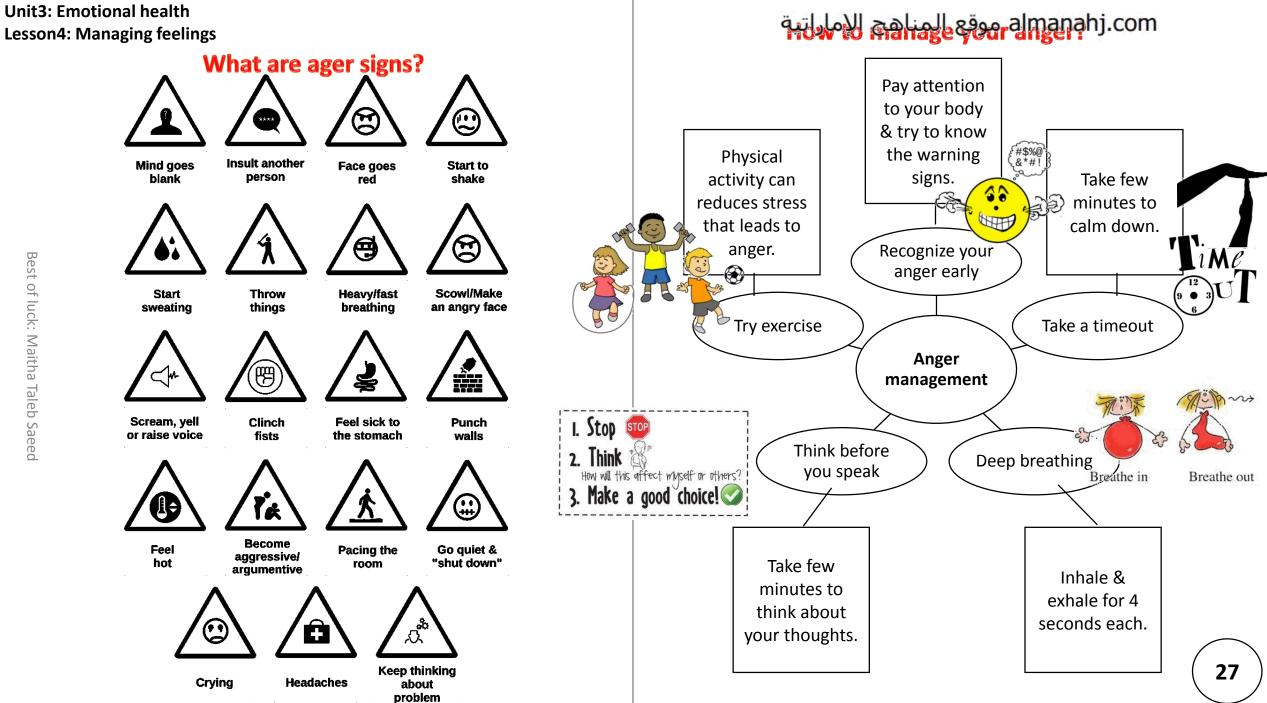
A feeling of shock

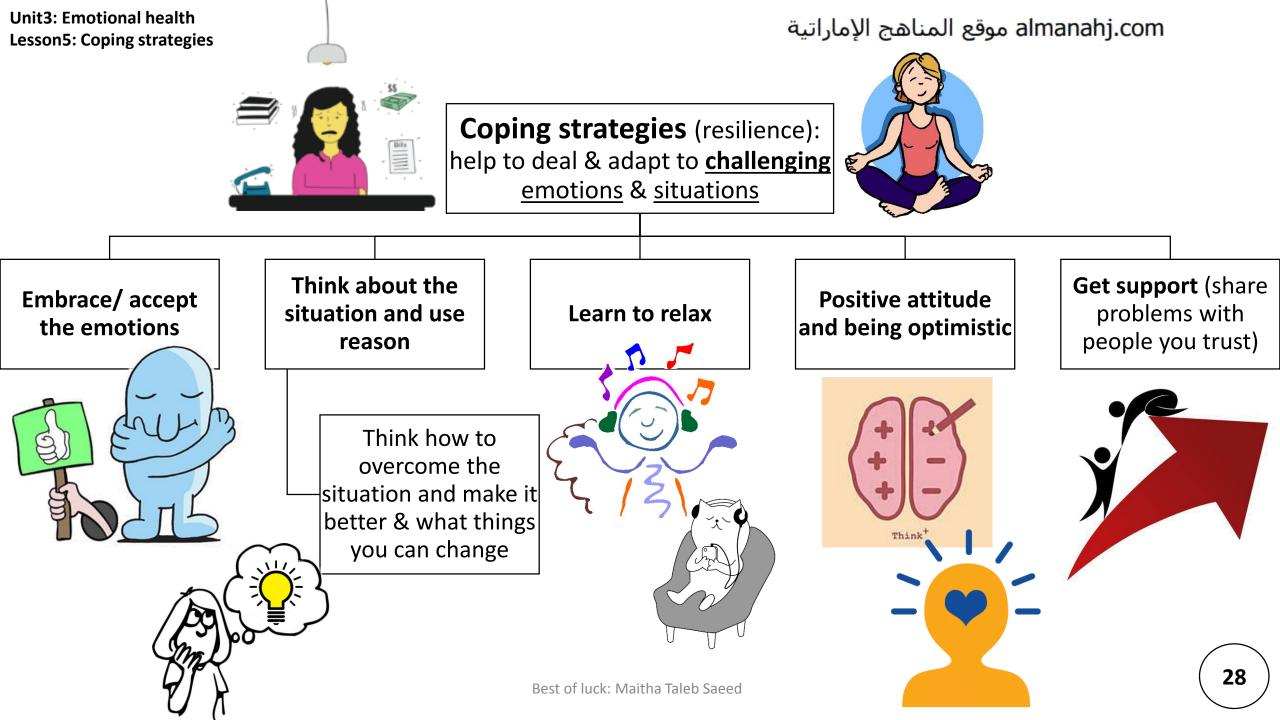
Trust A feeling of belief in a person or thing

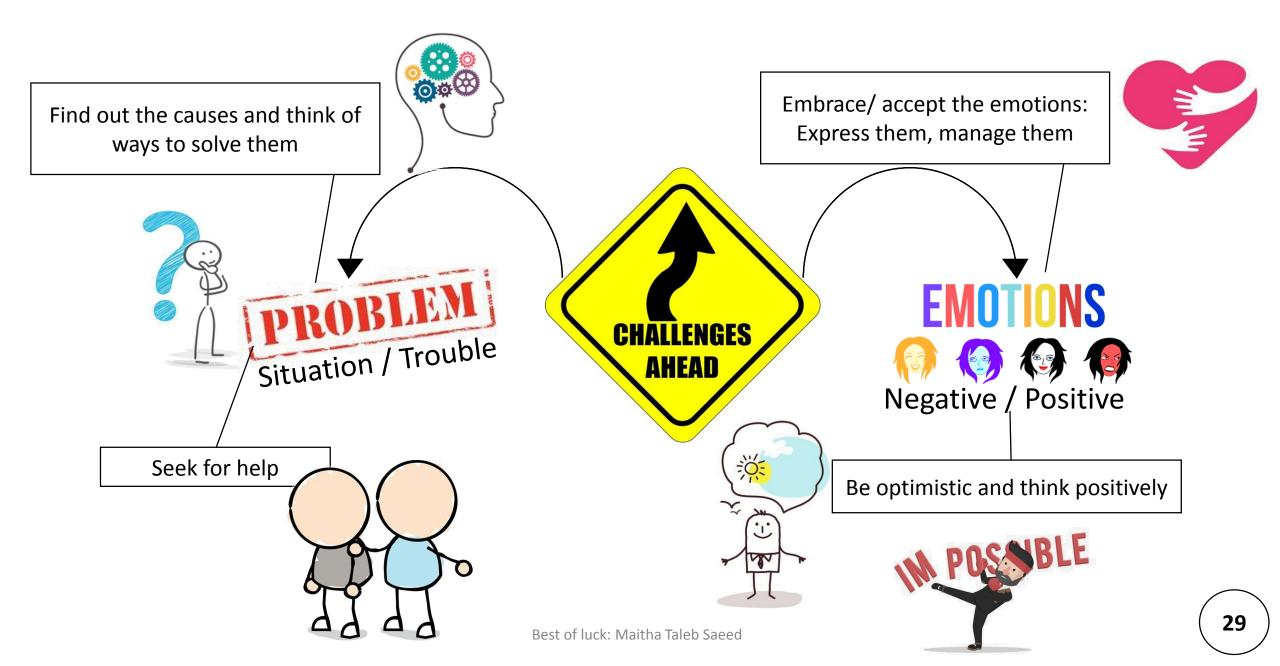


Fear A feeling of anxiety or worry









#### Unit3: Emotional health Lesson6: Resisting peer pressure

almanahj.com موقع المناهج الإماراتية

	Peer pressure vs. e	encouragement
Term	Peer pressure	Encouragement
Definition:	Things you <u>are forced</u> to do	Good support
Effect on you:	Negative / positive	Positive
From:	<ul> <li>✓ Usually people your age</li> <li>✓ They also can be older or younger the</li> </ul>	Usually your family members han you
Contraction of the second of t	Peer pressure ty         1) Direct         (spoken "verbal"/ asked         directly to do something         you don't wan)	ypes:       PRESSURE         2) Indirect         A) Unspoken pressure         "non-verbal" (exclusion/ persuasive or disapproving looks)         B) Self-pressure         Change what we do/ say

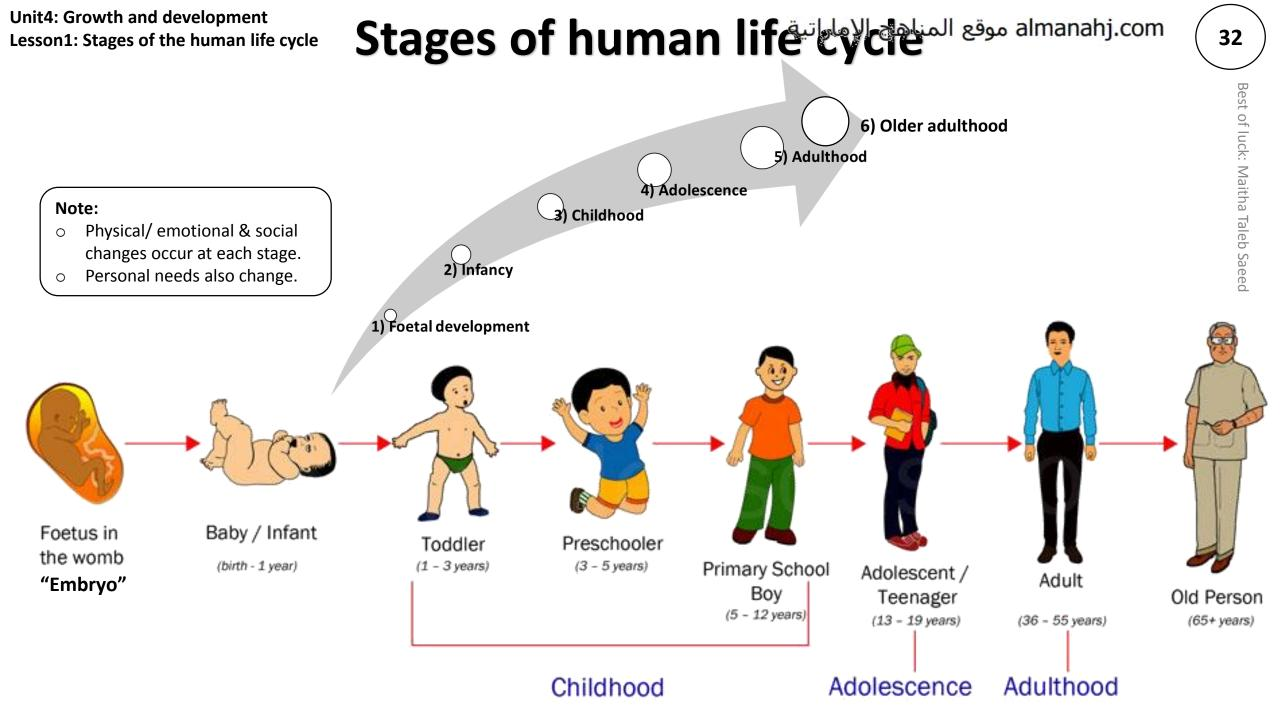
Unit3: Emotional healthy Lesson6: Resisting peer pressure

How to resist or refuse peer pressure?

- **1.** Take some time to think what is best for you.
- 2. Evaluate the suggestion (is it fun?/ dangerous?)
- 3. Express your opinion clearly and loudly.
- 4. Clarify and try asking further questions.
- 5. Be assertive and say "NO".
- 6. Share the problem with a good friend.



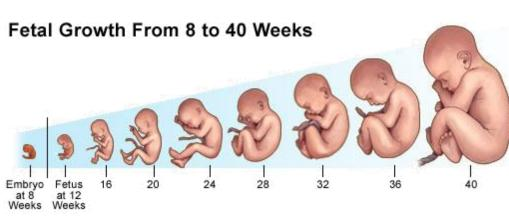




Unit4: Growth and development Lesson2: Physical traits of a foetus

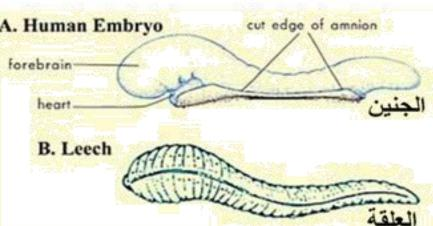
الإماراتية	المناهج	موقع	almanahj.com
------------	---------	------	--------------

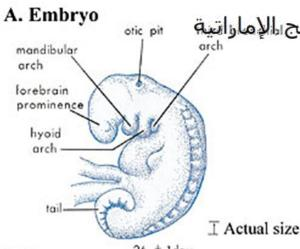
Week of development	Physical characteristics	
0-7	Fertilized egg (zygote)	
8	Group of cells (foetus/ embryo)	1
10	<ul> <li>Start of official foetus stage which include the development of:</li> <li>✓ Heart</li> <li>✓ Nervous tissue</li> <li>✓ Gastrointestinal tract (digestive system)</li> <li>✓ Distinguishable limbs</li> </ul>	-
14	Develop of male/ female physical characteristics	
13-16	<ul> <li>Development of:</li> <li>✓ Skeleton (mostly cartilage)</li> <li>✓ Muscles and the foetus starts to move</li> <li>✓ Pancreas &amp; liver will start secreting enzymes &amp; hormones</li> </ul>	
19	Heart beats can be clearly heard using a stethoscope	1
23	<ul> <li>✓ The lungs &amp; alveoli (air sacs) will develop</li> <li>✓ Nervous system starts to function</li> </ul>	1
31	All tissues & body systems are present	]
36-40	Foetus in considered to be full-term	





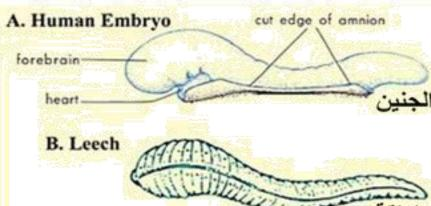






26 ± 1day





حَعَلْنَاهُنُطْفَةً في قَرَار مَّكِينِ

We then placed him as a sperm-drop in a place of settlement, firmly fixed

### ثُحَّخَلَقْنَالنُّطْفَتَعَلَقَةً

Then We made the sperm-drop into a clinging clot

#### فَخَلَقْنَا عَلَقَهُ ضُغَةً and We made the clot into an

embryonic lump [of flesh]

#### فَخَلَقْنَلْمُضْغَتَعَظَمًا

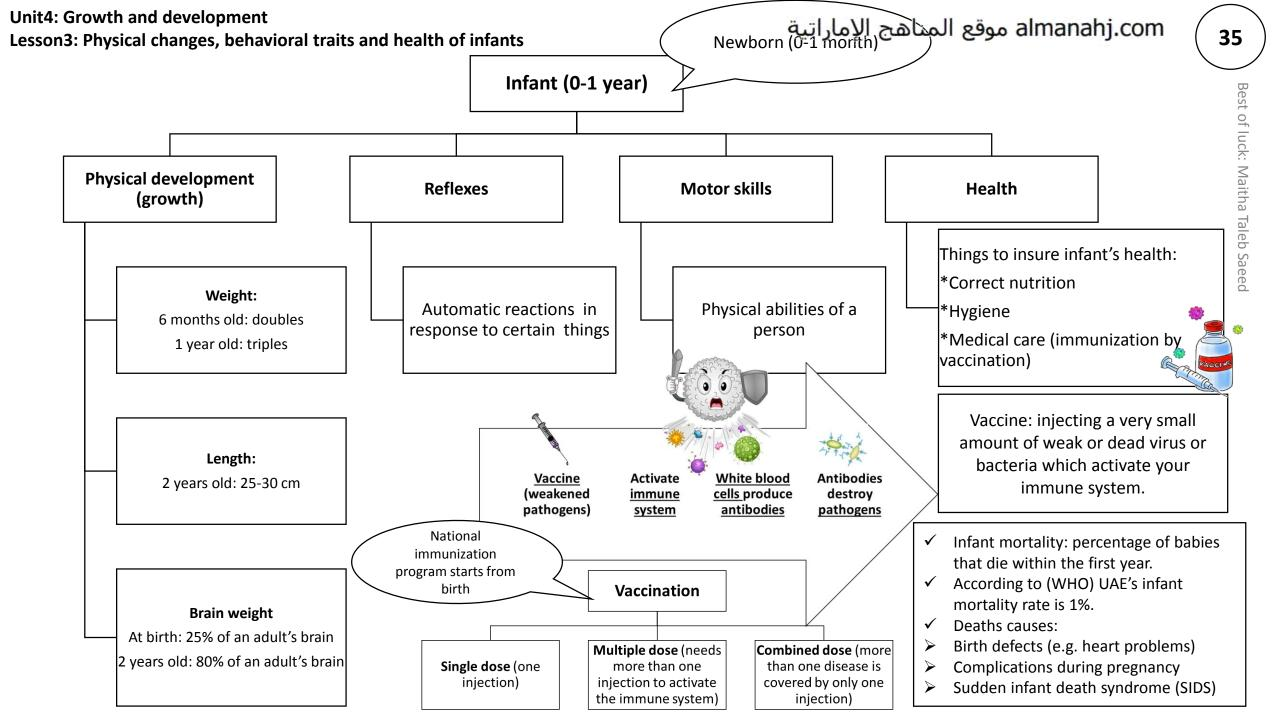
and then We create within the embryonic lump bones

فكسوة بالعظالمخما and We covered the bones with flesh





34



#### Unit4: Growth and development Lesson3: Physical changes, behavioral traits and health of infants

Reflex	Stimulus/ action	Picture
Blinking	An infant will close their eyes when here is a gust of wind.	And Control of Control
Babinski	An infant will twist their foot inwards and fan their toes when you stroke the side of their foot.	Fining of two
Babkin	An infant will turn their head and open their mouth when you put pressure on the palm of both hands.	A CON
Grasping	An infant will grasp when you press something against the palm of their hand.	
Moro	An infant will arch their back and throw their arms outwards when they hear a loud noise or something surprises them.	
Plantar	An infant will curl their toes when you touch their foot.	deven (Record)
Rooting	An infant will turn their head towards where the touch came from and attempt to suck when you stroke their cheek.	
Stepping	An infant will try to step or walk when you hold them just above a surface.	
Sucking	An infant will begin to suck when you put something such as a finger in their mouth.	

المناهج الإماراتية	موقع	almanahj.com
--------------------	------	--------------

36

Month	Motor skill	Picture
1	An infant is may be able to lift their chin while lying on their stomach	
2	An infant is may be able to raise the chest off the ground	Solution of the second
4	An infant is may be able to hold small toys & sit up with support	
5	An infant is ,may be able to roll over	and the second
8	An infant is may be able to sit without support	
10	An infant is may be able to stand with support	
10-14	An infant may be able to stand on their own & start to walk	



