


KINDERGARTEN II DISCOVER

TERM 2



FOREWORD

his is a pivotal time in the history of the Ministry of Education and Technical Education (MOETE) in Egypt. We are embarking on the transformation of Egypt's K-12 education system starting in September 2018 with KG1, KG2 and Primary 1 continuing to be rolled out year after year until 2030. We are transforming the way in which students learn to prepare Egypt's youth to succeed in a future world that we cannot entirely imagine.

MOETE is very proud to present this new series of textbooks, Discover, with the accompanying digital learning materials that captures its vision of the transformation journey. This is the result of much consultation, much thought and a lot of work. We have drawn on the best expertise and experience from national and international organizations and education professionals to support us in translating our vision into an innovative national curriculum framework and exciting and inspiring print and digital learning materials.

The MOETE extends its deep appreciation to its own "Center for Curriculum and Instructional Materials Development" (CCIMD) and specifically, the CCIMD Director and her amazing team. MOETE is also very grateful to the minister's senior advisors for curriculum and early childhood education. Our deep appreciation goes to "Discovery Education," "Nahdet Masr," "Longman Egypt," UNICEF, UNESCO, World Bank Education Experts and UK Education Experts who, collectively, supported the development of Egypt's national curriculum framework. I also thank the Egyptian Faculty of Education professors who participated in reviewing the national curriculum framework. Finally, I thank each and every MOETE administrator in all MOETE sectors as well as the MOETE subject counselors who participated in the process.

This transformation of Egypt's education system would not have been possible without the significant support of Egypt's current president, His Excellency President Abdel Fattah el-Sisi. Overhauling the education system is part of the president's vision of 'rebuilding the Egyptian citizen' and it is closely coordinated with the ministries of higher education & scientific research, Culture, and Youth & Sports. Education 2.0 is only a part in a bigger national effort to propel Egypt to the ranks of developing countries and to ensure a great future to all of its citizens.

WORDS FROM THE MINISTER OF EDUCATION & TECHNICAL EDUCATION

t is my great pleasure to celebrate this extraordinary moment in the history of Egypt where we launch a new education system designed to prepare a new Egyptian citizen proud of his Egyptian, Arab and African roots - a new citizen who is innovative, a critical thinker, able to understand and accept differences, competent in knowledge and life skills, able to learn for life and able to compete globally.

Egypt chose to invest in its new generations through building a transformative and modern education system consistent with international quality benchmarks. The new education system is designed to help our children and grandchildren enjoy a better future and to propel Egypt to the ranks of advanced countries in the near future.

The fulfillment of the Egyptian dream of transformation is indeed a joint responsibility among all of us; governmental institutions, parents, civil society, private sector and media. Here, I would like to acknowledge the critical role of our beloved teachers who are the role models for our children and who are the cornerstone of the intended transformation.

I ask everyone of us to join hands towards this noble goal of transforming Egypt through education in order to restore Egyptian excellence, leadership and great civilization.

My warmest regards to our children who will begin this journey and my deepest respect and gratitude to our great teachers.

Dr. Tarek Galal Shawki Minister of Education & Technical Education



NAME:

CON	TENTS

Theme 3: How the World Works	
Chapter 1:Welcome to Our Community	1
Chapter 2: Playing with New Friends	17
Chapter 3: To Market	35
Theme 4: Communication	
Chapter 1: Sounds of Music	51
Chapter 2: Stories We Tell in Art	63
Chapter 3: Friendship	81
Math Journal	99





WELCOME TO DISCOVER!

Welcome to Discover! We are pleased to provide students across the country with new learning materials to support the new way of learning. This book is provided to each student to accompany the multidisciplinary instruction Kindergarten II classes. It is an important tool that helps promote student learning, curiosity, and discovery of the world.

The goal of our new education system is to provide students with the knowledge and skills to develop themselves into citizens who can Learn to Know, Learn to Do, Learn to Be, and Learn to Live Together. Through these new learning materials and the multidisciplinary instructions taught by teachers, students will begin to DISCOVER themselves, the world around them, the way the world works, as well as be able to express themselves and their ideas.

In this book, students may be asked to draw, write, color, or explain. Teachers will use the printed instructions found throughout this book along with expanded instruction in their classrooms. Students share their work and progress with partners in the classroom, with family members, or with other members of the community. This book is to be used as a tool to promote student understanding, engagement, and excitement about learning.

We hope you enjoy this new learning experience!







Read the story.



Sarah moves to town. Sarah feels nervous.



She wonders: What is the town like?



Where will she play? Where will she learn?



Where will she shop?





CHAPTER 1 WELCOME TO OUR COMMUNITY

DESCRIBING BUILDINGS

Draw a circle around a window. Draw a rectangle around a door. Draw a triangle around a sign. Count with your teacher.

These are buildings in my town. They are different sizes. They have windows, doors, and signs.










PLANNING A BUILDING

202

Draw a local building. The building should have a door, windows, and a sign.




5

Term 2

PLANNING A BROADCAST

Plan your broadcast. List the people. List the places. List the activities.



2018 - 2019

22 24




MAKING A MICROPHONE



CHAPTER 1 WELCOME TO OUR COMMUNITY

GETTING AROUND TOWN

Help Sarah travel. Use the words below. Which transportation is best to get to each place?







Bus

Walk

Bike



Plane

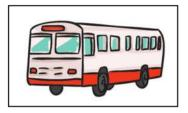


2018 - 2019



WORKING IN TRANSPORTATION


Draw a line to match the professional to the correct form of transportation.



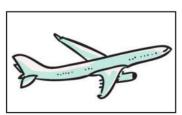
Bus



Boat









20 24









Term 2

CHAPTER 1 WELCOME TO OUR COMMUNITY

VISIT THE BANK

Read the story. Circle the new words you learned today.

Sarah goes to the bank. Sarah is a customer. She talks to the teller. She makes a deposit. Now Sarah has more money in the bank.







VISIT THE DOCTOR'S OFFICE

These tools are used to help keep people healthy. Draw each tool.



Thermometer

XX

Bandage

Term 2




CHAPTER 1 WELCOME TO OUR COMMUNITY



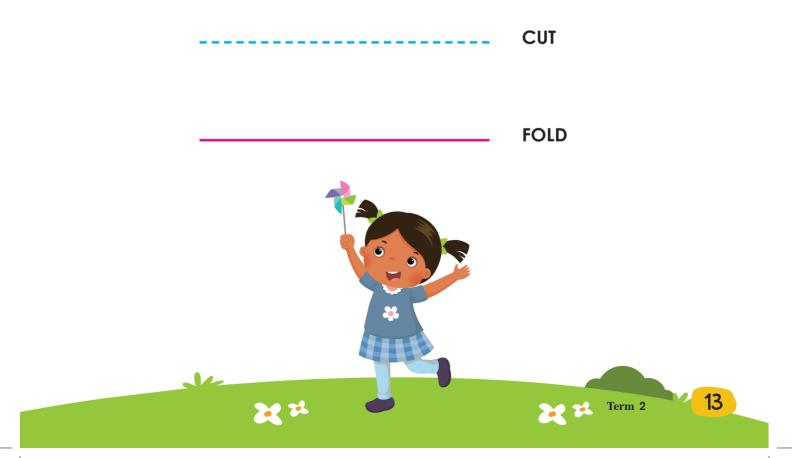
Write "thank you" on the line. Draw a picture of the person you would like to thank.

You do so much to help our school.





- 1. Think of an important person you learned about. Draw him or her under Important People.
- 2. Think of an important place you learned about. Draw it under Important Places.
- 3. Turn over the page.
- 4. What is an important kind of transportation? Draw it under Important Transportation.
- 5. Color and decorate the cover with a picture of your favorite place from town. Write the name of your town.



IRANSPORTATION	
IMPORTANT PLACES	
IMPORTANT PEOPLE	

WELCOME TO OUR TOWN	





SARAH LOOKS FOR FRIENDS

Read the story.



Sarah wants new friends. Sarah feels shy.



Sarah watches children playing football in the park one day.





She wonders:

XX

What games do children play here? How do you play the games?



CHAPTER 2 PLAYING WITH NEW FRIENDS



MY FAVORITE GAME

What is your favorite game? Draw the tools you use to play the game. Draw the background.







FOOTBALL

These are pictures of football. Look at the pictures. Circle manmade objects. Draw a rectangle around natural objects.



CHAPTER 2 PLAYING WITH NEW FRIENDS



FOOTBALL ARTICLE

Read the article. Answer the questions.

Football is an outside game. A football game has two teams. The players kick the ball. Each team has one goalie. The goalie protects the goal. The team gets a point when the ball goes in the goal. The team with the most points wins. Players can only use their feet. Goalies can use their hands and feet. Players may not hit each other.


Questions:

Kindergarten II – Discover	2018 - 2
What are the rules of football?	
What is the goal of football?	
Where is the game played?	




HIDE AND SEEK

These are pictures of the game hide and seek. Look at the pictures. What people do you observe? What places do you observe? What man-made objects do you observe?











CHAPTER 2 PLAYING WITH NEW FRIENDS

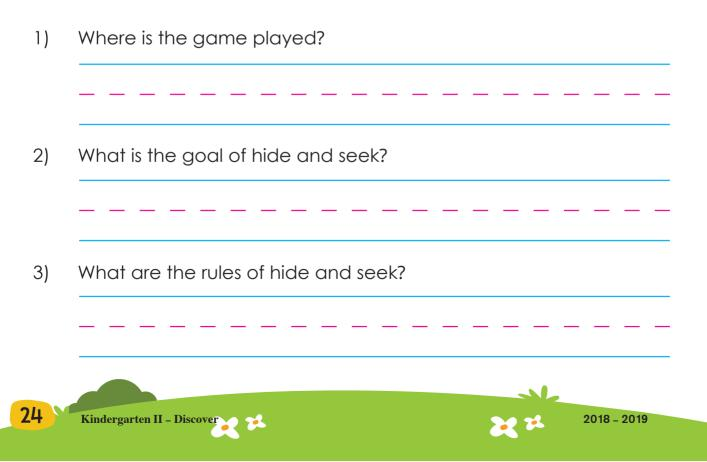


HIDE AND SEEK ARTICLE

Read the article. Answer the questions.

Hide and seek can be played inside. Many people or only a few can play. One player is the seeker. The seeker covers his or her eyes and counts to 20. Every other player hides. Hiders stay very quiet. When the seeker is finished counting, he or she looks for the hiders. When the seeker finds a hider, the seeker says, "I found you." The last player to be found is the winner.

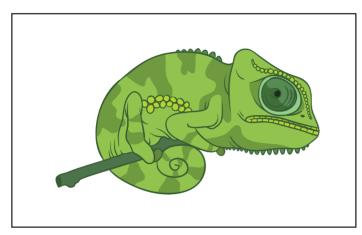
Questions:






ANIMALS IN THE PARK

Where does each animal live? Read each sentence. Draw the background. Circle the parts of the animal that help it survive in its home.



A chameleon lives in grass.



A swift lives in trees.

2 2

A tilapia lives in rivers.

Term 2



Color the swift. Cut it out to make a puppet.



XX

27

Term 2

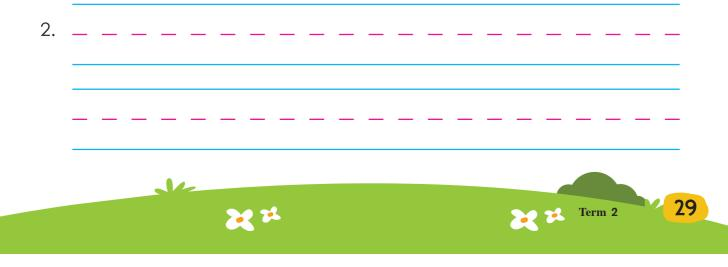


Look at the game board. Imagine a game. Write a rule for the game.



Rule:

1. Move the number of spaces you roll on the dice.



CHAPTE	ER 2 PLAYING WITH NEW FRIENDS		
8	FORCE AND MOTION		
	You learned about force and Write words to complete the se	_	
l can m	nove the ball.		
l can _		the ball.	
l can _	·	the ball.	
My bal	can move quickly.		
l will pu		·	
My bal	can move slowly.		
l will pu	sh my ball	·	
30 Ki	ndergarten II - Discover	27 24	2018 - 2019



MAGNETS ATTRACT

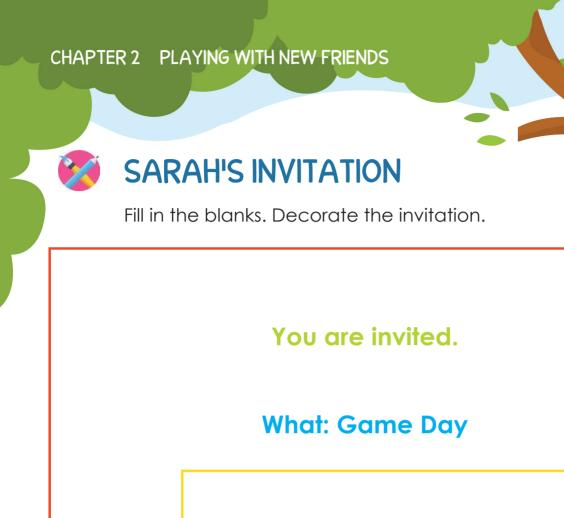
Predict: Will the magnet attract the object? Write YES or NO. Test the object. Did the magnet attract the object? Write YES or NO. Draw two more objects to predict and test.

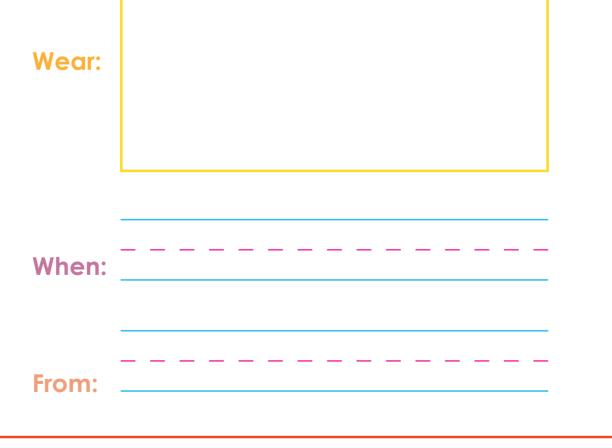
OBJECT	PREDICT	TEST
A CONSTRUCTION OF THE OWNER OWNER OF THE OWNER OWNER		

X X

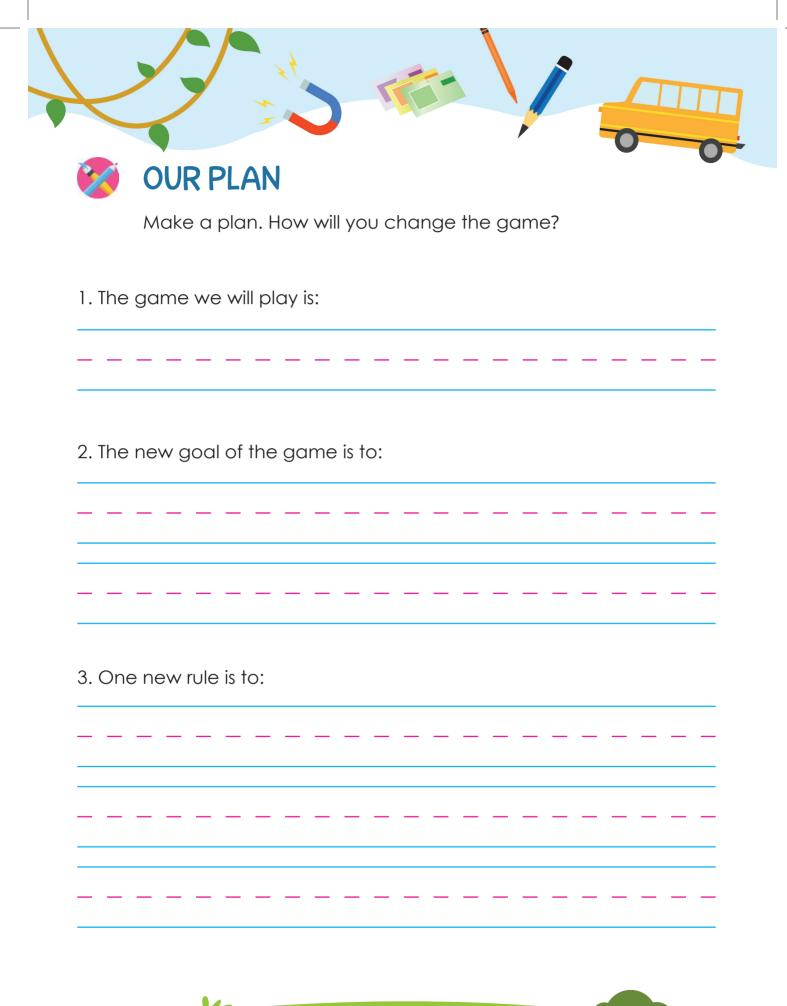
31

K R Term 2





2018 - 2019



25 24

Term 2

CHAPTER 2 PLAYING WITH NEW FRIENDS



Think about what you have learned. Answer the questions. Color in the number of stars that show how well you and your team worked.

1. What is the best part of your game?

2. My team and I shared the work. We all did our part.

3. I am proud of the work I did.

Kindergarten II – Discover









Read the story.



Sarah has a new home. Sarah feels excited. Sarah wonders: What will she need? What goes in the bedroom? What goes in the kitchen? What goes in the bathroom?



CHAPTER 3 TO MARKET

MARKETS AROUND THE WORLD

Look at the pictures of markets. How are the markets similar? How are the markets different?









2018 - 2019



DRAWING MY HOME

Here is a home. The home has three rooms: the kitchen, the bedroom, and the bathroom. Draw the objects that go in each room.

BATHROOM	BEDROOM	KITCHEN
		Term 2 39

CHAPTER 3 TO MARKET

WELCOME PACKAGE


Make a welcome package with three items in it. Choose two needs. Choose one want. Cut out the items. Paste the items in the welcome package below.

40 Kindergarten II - Discover

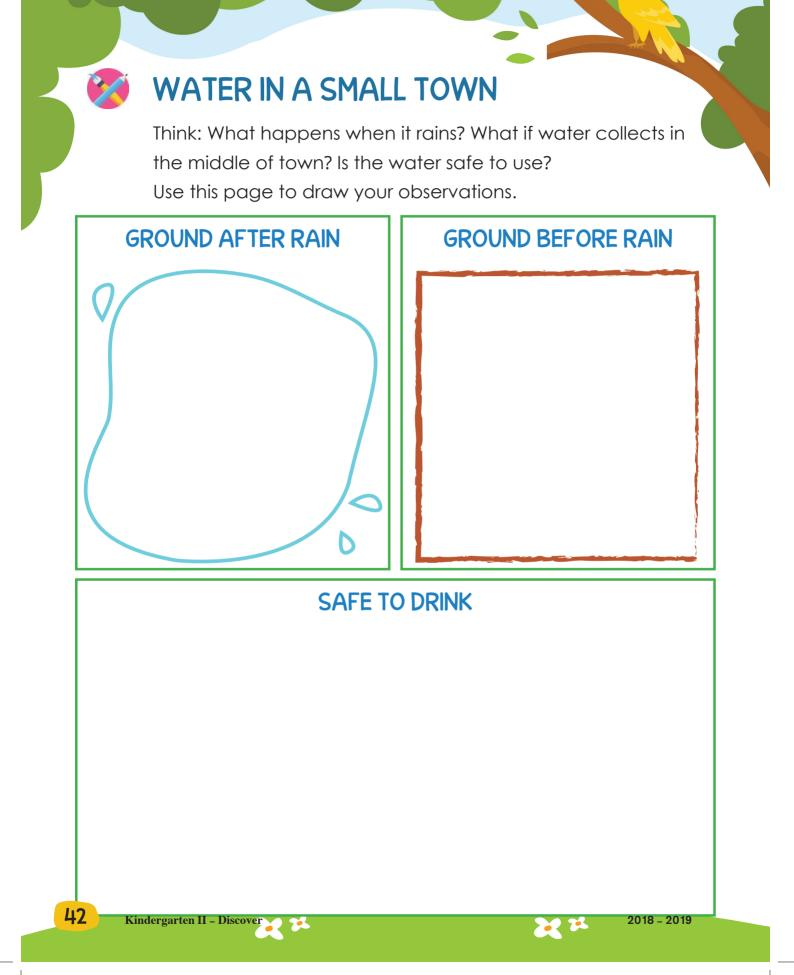




Think about the order of the life cycle of bread. Number the pictures in order. Draw the final step.



CHAPTER 3 TO MARKET





WHERE SHOULD SARAH SHOP?

Sarah needs to buy bread, eggs, and milk. Which store can she go to for these items ?



CHAPTER 3 TO MARKET



MY SHOPPING LIST

Draw four things you will buy at the market. Draw two needs and two wants.

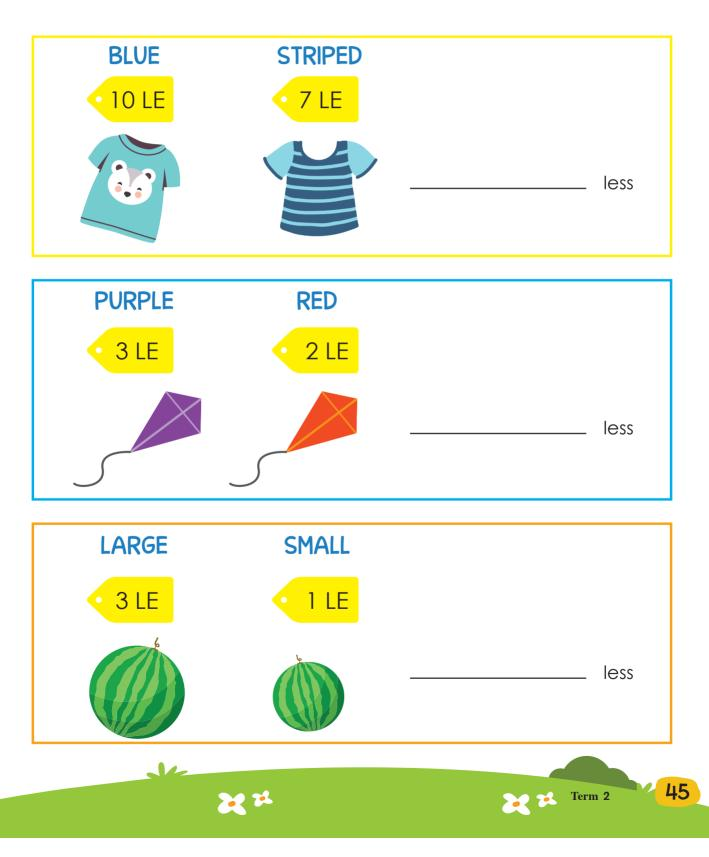


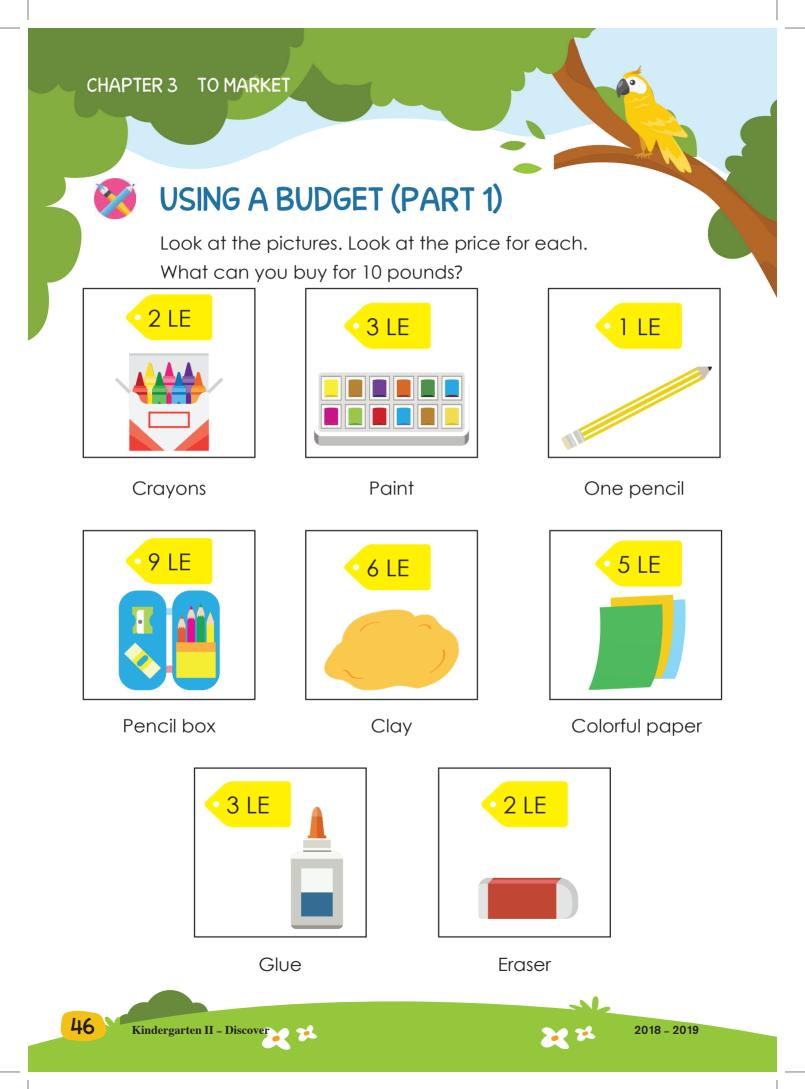




GOING SHOPPING

Circle the item with the lower price. How much less is it?







USING A BUDGET (PART 2)

Use the pictures from the previous page. What can you buy for 10 pounds? Make as many ways as you can to spend 10 pounds.

XX	Z Z Term 2	47

CHAPTER 3 TO MARKET

WHICH NOTES?

Look at the price for each good. Draw the pound notes you can use in the boxes next to each good.



















2018 - 2019



MARKET DAY

Think about what you have learned. Answer the questions. Color in the number of stars that show how well you and your team worked together.

1. What did you sell in your business?

2. Did you sell a want or a need?

3. Count the money your team earned. How much money did you earn?

4. My team and I shared the work of preparing for Market Day. We all did our part.



COMMUNICATION

CHAPTER 1

SOUNDS OF MUSIC







Listen to the story, then read it along with the teacher.



Sarah made new friends. Sarah likes her new home.



Sarah's friends like music. Sarah likes music, too.



Sarah wants to learn to play music. Music makes Sarah happy.

K K



What instrument should Sarah play?



CHAPTER 1 SOUNDS OF MUSIC

I HEAR

2

Draw what you hear.



2018 - 2019



HIGH AND LOW

Draw two objects that make a high sound. Draw two objects that make a low sound.

HIGH SOUND	LOW SOUND

20 22


K R Term 2

CHAPTER 1 SOUNDS OF MUSIC



Draw a line to match each step to the correct order. Draw a picture of your kazoo.





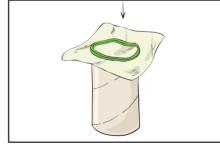
Put a rubber band around the paper.





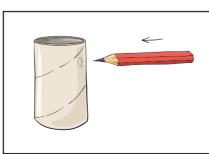
Play a song on your kazoo.





Cover the end of the tube with paper.

Fourth




Make a hole in the tube.



2018 - 2019



Draw your kazoo. Add color.

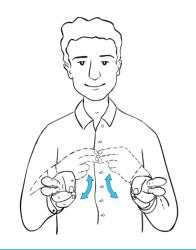


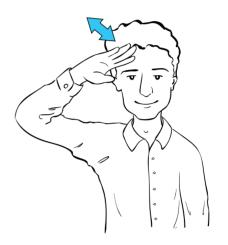
CHAPTER 1 SOUNDS OF MUSIC

SIGN LANGUAGE

Write the meaning next to each sign.

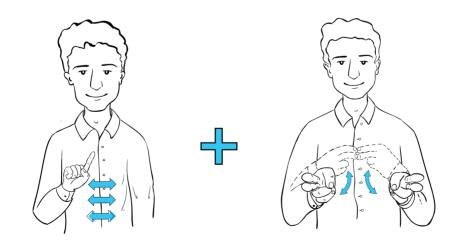


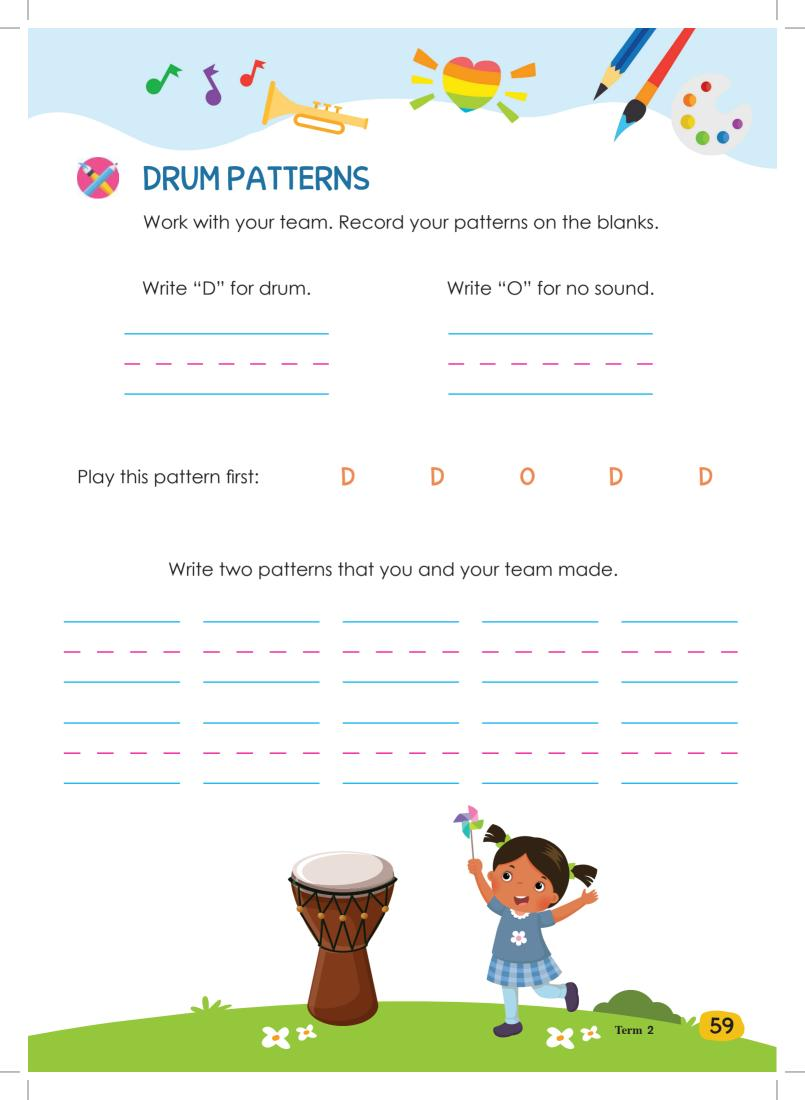




2018 - 2019

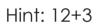
X x





CHAPTER 1 SOUNDS OF MUSIC









2. Songbirds may take as many as

_____ breaths per second.

Hint: 14+6





3. Dogs can only make

_____ different sounds. Hint: 19-4 60 Kindergarten II – Discover





2018 - 2019



INSTRUMENT PLANNING

Draw the materials you will need. Draw your new instrument.

MY MATERIALS

MY NEW INSTRUMENT

X 24

EX 2 Term 2 61

CHAPTER 1 SOUNDS OF MUSIC

OUR BAND

Think about what you have learned. Answer the questions. Color in the number of stars that show how well you and your team worked.

1. What instrument did you play today?

2. My band worked well together. We all did our part.

3. I am proud of the work I did.



COMMUNICATION

CHAPTER 2

STORIES WE TELL IN ART







Read the story.



Sarah has a present. Sarah is very excited.



The present is an art kit. Sarah will put art supplies in the kit.



There is another present too. The present is a journal.




What will Sarah do with her presents?




CHAPTER 2 STORIES WE TELL IN ART

COLORFUL ART

Fill in three shades of one color below the blue circles. Follow the shades of blue from light to medium to dark.

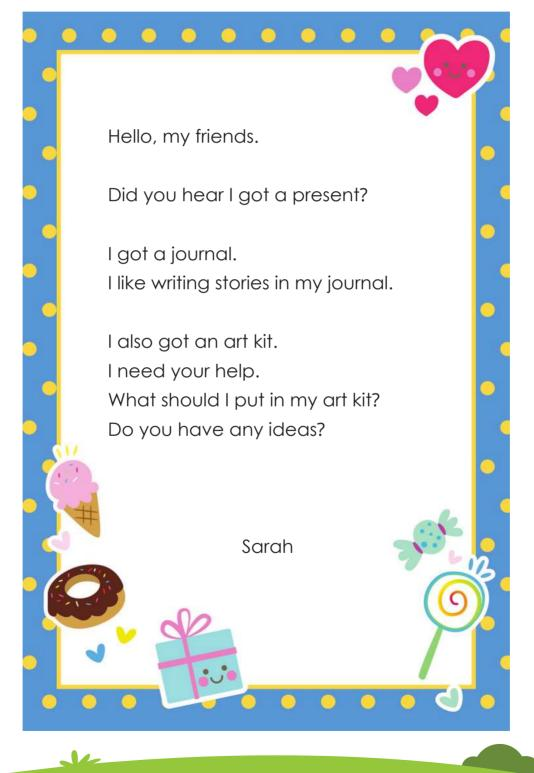


How is color used on the elephant? Make your own colorful art with the butterfly.





Read the letter. What should Sarah do?



202

67

Term 2

8	DEAR SARA	н	
Dear	Help Sarah. What s Sarah,	should Sarah put in	her art kit?
			for asking.
		YOU.	

22 24

2018 - 2019

Look at my pictures. This is what you need in your kit.



SHAPES IN NATURE

26 24

Look at the pictures. What shapes do you see? Trace the shapes you see on the plants.





CHAPTER 2 STORIES WE TELL IN ART	
Write about your artwork.	ERPRINT ART
Today's date:	
I made	
l used	
The title is	
70 Kindergarten II - Discover	2018 - 2019


	Y JOURNAL: STA	
Today's d	ate:	 ·
The shape	es I used are	
My pictur	e makes me feel	·
The best p	part about my picture is	 · · ·
The title o	f my picture is	

CHAPTER 2 STORIES WE TELL IN ART

A PORTRAIT OF PLAY

Use art materials to show the famous person having fun. Focus on what clothes are best for the activity.

My famous person likes to





COMMUNICATING THROUGH ART

What do you think about when you look at each picture?











X	MY JOURNAL: SELF-PORTRAIT
	Write about your self-portrait.
Today	's date:
The me	edium I used is
l adde	d
to my	self-portrait.
My pic	ture makes me feel



2018 - 2019



Create your invitation in the space below.

R ~	K ~ 1	erm 2



SCULPTURES

Look at the sculptures below. What do you think the artist is communicating in each sculpture?










CHAPTER 2 STORIES WE TELL IN ART

WORKING TOGETHER

You are working with a friend. Imagine: What are you working on? Draw your project on the table. Draw the background. What does your classroom look like?



2018 - 2019



3. I used shades of color and shapes in my art.

4. I am proud of my work.



79

Term 2

5. My work is neat.

6. My work communicates a message.

X 7







SARAH HAS FRIENDS

Read the story.





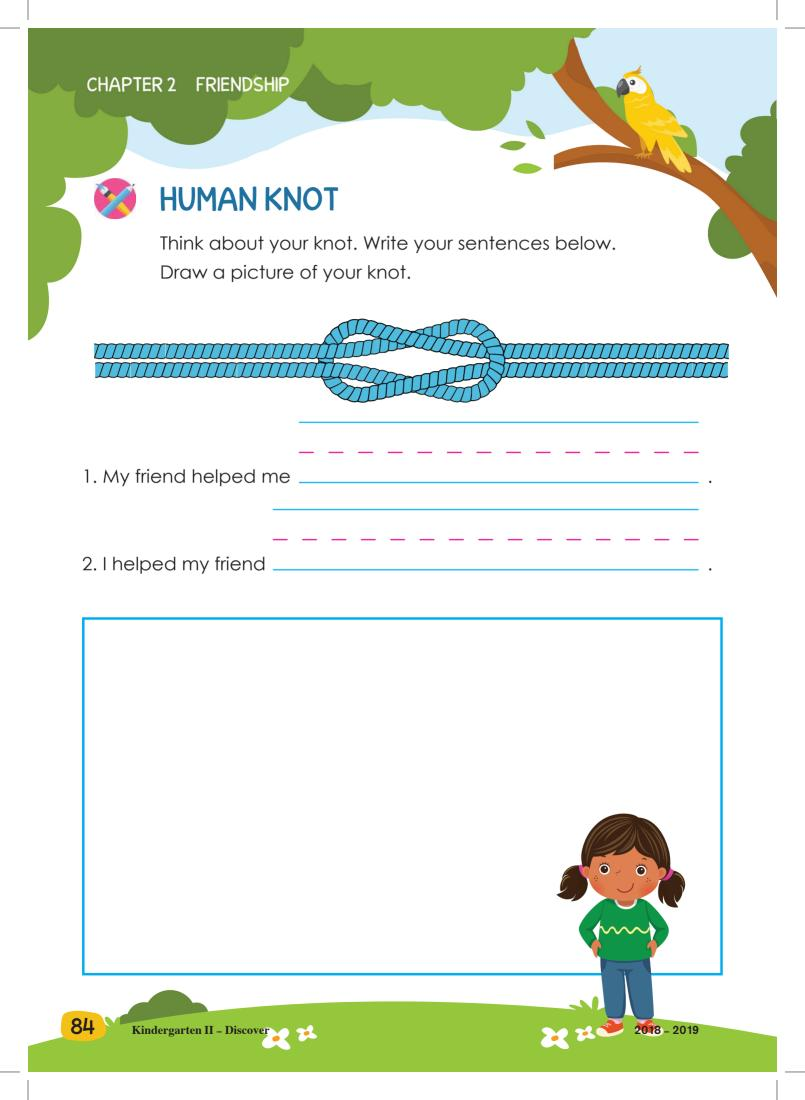
Sarah has friends. Sarah plays games with friends.

Sarah plays music with friends. Sarah makes art with friends.



Sarah has many friends. We are Sarah's friends.








SIGN LANGUAGE PRACTICE

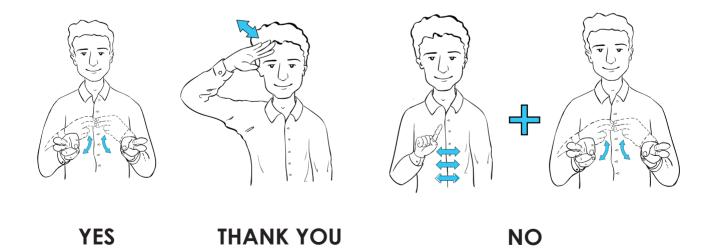
Review the signs below. Learn the sign for "friend."



FRIEND

85

K K Term 2



Xx

CHAPTER 2 FRIENDSHIP 2 **BODY LANGUAGE** What are three things you can communicate with body language? 1. _ _ _ _ _ _ _ _ _ _ _ _ _ _ 2. _ _ _ _ _ _ _ _ _ _ _ _ _ _ 3. _ _ _ _ _ _ Kindergarten II – Discover 86 2018 - 2019 22 24



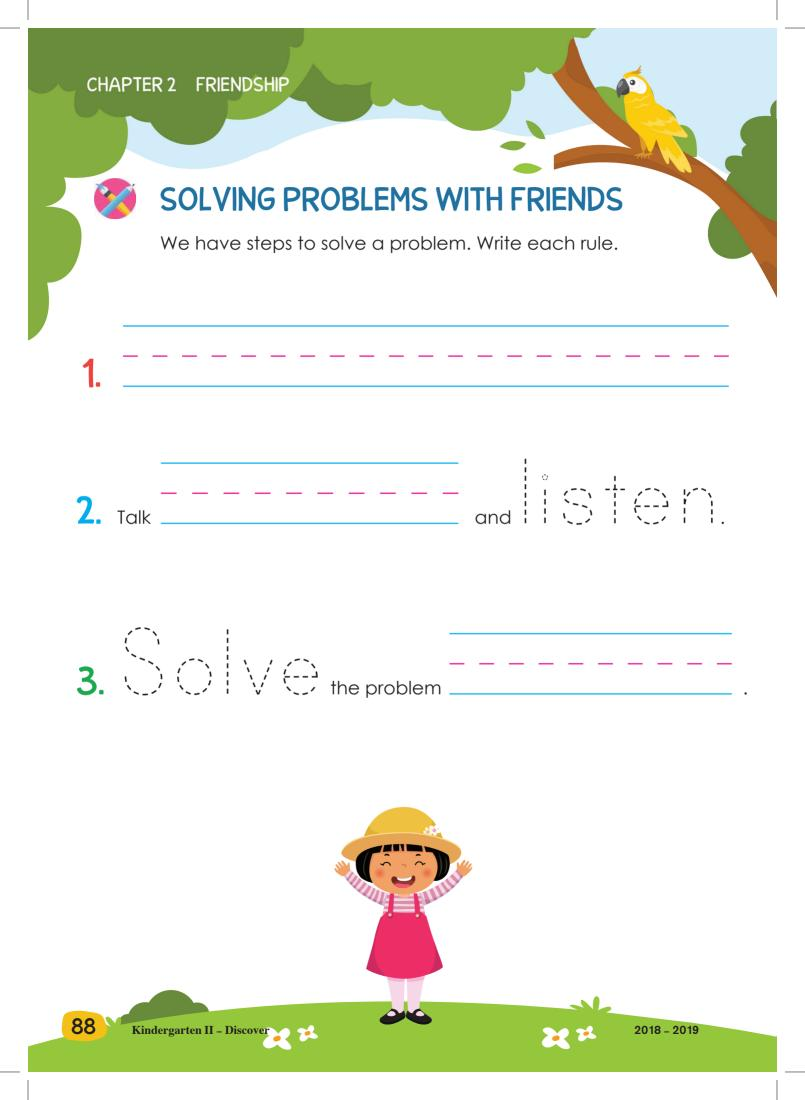
Create your own story. Draw a picture to go with each sentence.

A friend	
Amend	·



K K


Term 2





BE SAFE ONLINE

Make a poster to show how to be safe online. Be creative.





CHAPTER 2 FRIENDSHIP



HEADLINES

Circle the headline you would like to broadcast.



Students Pick up Plastic and Save Turtles



Community Cleans up Trash to Protect River










2018 - 2019





Draw a picture of the monument you want to make.





CHAPTER 2 FRIENDSHIP



FRIENDSHIP FLAG

Create a friendship flag. Show how you are unique as a friend.




2018 - 2019

2 2





Draw a good memory of learning.











PUPPIES AND KITTENS

Make rules for your new game.

5	6	15	16
4	7	14	17
3	8	13	18
2	9	12	19
1 START	10		20 END
	XX		2 72 Term 2 9



Think about what you have learned. Answer the questions. Color in the number of stars that show you are a friend.

1. I have learned to be a good friend.

2. I know how to be a friend to others.



3. I know how to communicate with friends.

28 22

97

Term 2

A 2



KINDERGARTEN II

Math Journal

Term 2 / 2018-2019

Count your red circles. Draw all of your circles with a red crayon.

Count your red squares. Draw all of your squares with a red crayon.

How many circles and squares do you have all together?



Listen carefully to the directions given by your teacher. Draw what the teacher asks you to draw.

Visualize the problem. Draw the story problem below.



Visualize the problem. Draw the story problem below.



Visualize the problem. Draw the story problem below.



Pick two items you would like to buy from the poster. Sketch them in your journal and write the price of each item. Write the total cost of the two items.



Pick two items you would like to buy from the poster. Sketch them in your journal and write the price of each item. Write the total cost of the two items.

Create as many combinations as you can that cost 10 LE or less.



Sketch the item from the word problem and write the math problem underneath.



Write the letter on the front of the envelope. Count the money inside the envelope and write the amount of money next to the letter. Repeat with each envelope.



Record your work from the game, Peek-A-Boo 10. Draw a circle and show how many counters are underneath the cup and how many are outside of the cup.

Record your work from the game, Spill the Beans.

Record your work from the game, Spill the Beans.

LESSON 91: Part 1

Draw the teacher's word problem below. When you have solved the problem, write your answer at the bottom of the page.

LESSON 91: Part 2

Draw the teacher's word problem below. When you have solved the problem, write your answer at the bottom of the page.

Create and draw your own cookie story problem with your partner. Start with 12 cookies.

Record your subtraction equations below.



Record your subtraction equations below.



Record your turns in Race to Zero. Begin with:

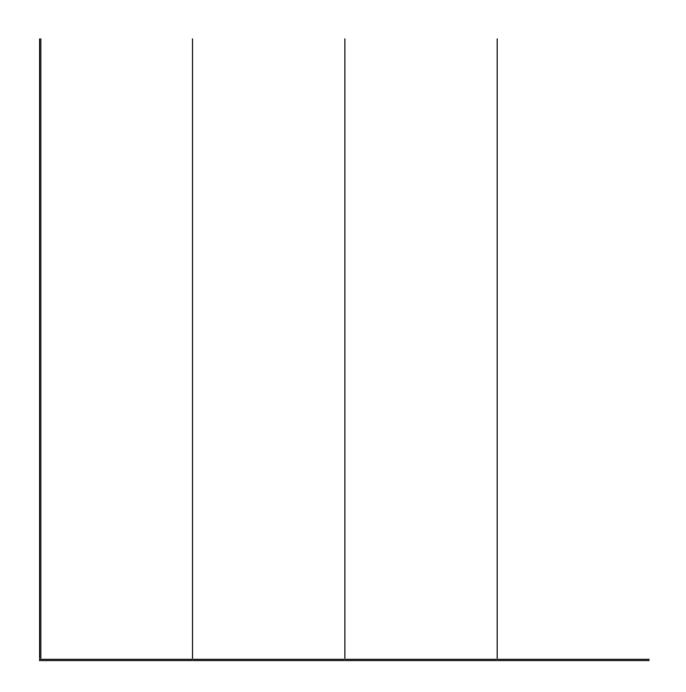
20 - ____ = ____



Record your turns in Race to Zero. Begin with:

20 - ____ = ____

Record the data from the Four Corners activity.





Record the Parking Lot Math problems you work on. Be sure to write the problem and the answer.

PROBLEM

ANSWER



Write a subtraction problem.

Record and solve problems from Headband Hop.

Record and solve problems from Headband Hop.



Record and solve five addition problems and five subtraction problems.

Record the Parking Lot Math problems you work on. Be sure to write the problem and the answer.

PROBLEM

ANSWER



Draw the truck, feather, and loaf of bread. Write a 1 under the lightest object. Write a 3 under the heaviest object. Write a 2 under the object in the middle.



128	

129

130		

 131

	-
	-
	-
	-
	-
	-
	-
	-
	-
	-
132	

1.	33

471	
134	

 125
 135

136	

138	

<mark>[13</mark>	39

140	

142	

 	143

146	

148	

 149

	1
	1
	•
150	

 151

152	

 <mark>_153</mark>

154	

<mark>15</mark>	5

156	

157

158	

IMAGE ATTRIBUTIONS: Kingtutcoinrev By John Alan Elson - Wikimedia Commons Summer clothes By JPC24M- Flickr Water Pollution in Kerala India By Fotokannan -Wikimedia Commons Russian-Egyptian_Friendship_Monument By Michaelfawzy - Wikimedia Commons

Copyright © 2018/2019

All Copyright is reserved to the Ministry of Education and Technical Education in the Arab Republic of Egypt.

Distribution of this book is not allowed outside the Ministry of Education and Technical Education.

تم الطبع بالشروق الحديثة ـ القاهرة بالمواصفات الفنية الآتية عدد الصفحات بدون الغلاف : ١٦٨ صفحة عدد الملازم بدون الغلاف : ١٠,٥ ملزمة المقـــــاس : ١<u>/</u> ٥٧ × ٨٢ سم نـوع الورق : لا يقل الداخلي عن ٨٠ جرام والغلاف ٢٠٠ جرام ألــوان الطبــع : ٤ لون للداخلي والغلاف رقــم الكتـاب :

http://elearning.moe.gov.eg

جميع حقوق الطبع محفوظة لوزارة التربية والتعليم والتعليم الفنى داخل جمهورية مصر العربية



Egyptian Knowledge Bank بنك المعرفة المصري





الشروق. الحديثة للطباعة والتغليف القاهرة : ٨ شارع سيبويه المحرى _ ت : ٢٤٠٢٣٩٩ _ فاكس : ٢٤٠٣٧٥٦٧ (٠٢) مدينة العبور _ المنطقة الصناعية